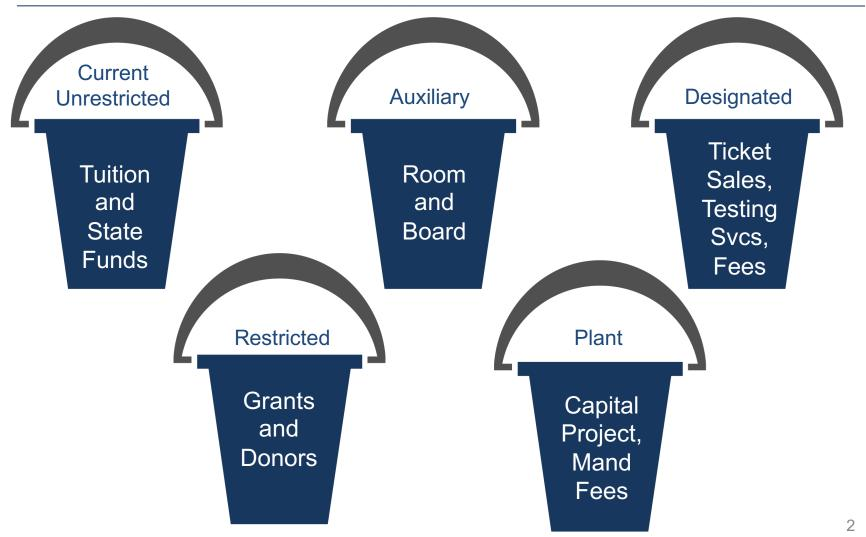


- Where do we get our money?
 - All Funds Breakdown
 - Budget Process
 - Investment Overview
- How do we spend our money?
 - Current Unrestricted by Expense Category
 - Current Unrestricted by Program
- MUS Operating Budget Reports

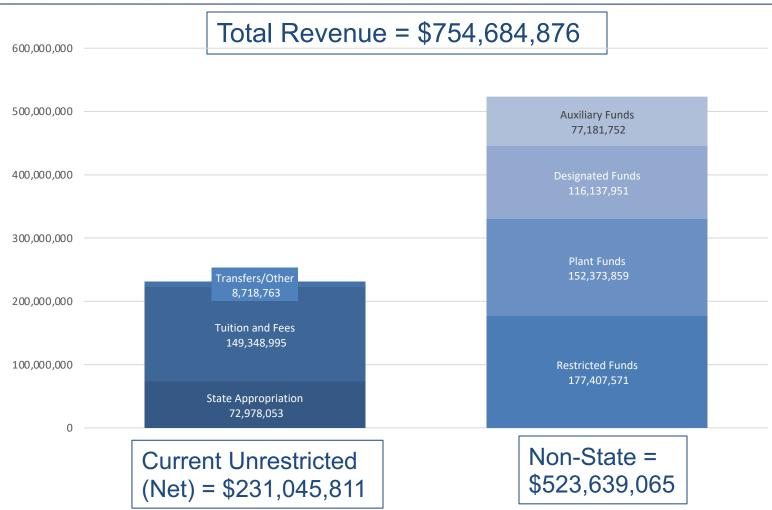
Fund Overview and Examples





MSU-Bozeman Revenue by Fund Type – FY22 Actuals





Budget Processes



- Legislative Process
 - 2023 is a legislative year
 - Runs from January to April of 2023
 - Present Law Requests Submitted by OCHE
 - Governor's budget is released on 11/15/22
- Montana University System Process
 - Tuition and fees will be approved in May 2023
- Montana State University Process
 - Non-State vs State Funds
 - Current Unrestricted investments

Where have we made investments?



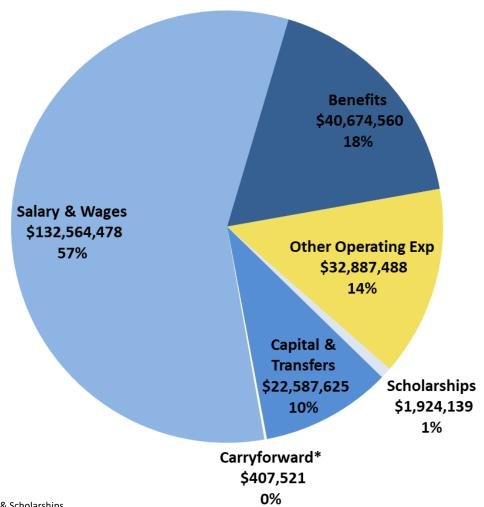
FY18-FY22 PSFP Summary	
Туре	TOTAL
ase Investment	\$15,899,434
ase Reallocation	(\$3,188,169)
et Base	\$12,711,265
TO Investment	\$16,486,493
TO Reallocation	(\$5,613,435)
et OTO	\$10,873,058
	Ψ. •,

FY23 Investments		
Туре	TOTAL	
Base	\$12,788,305	
OTO	\$3,404,676	
Total Investment	\$16,192,981	

- A net total of \$39.8M has been invested from FY18-FY23
 - Investments Areas
 - Faculty and Staff Salaries
 - Capital Projects and Maintenance
 - IT Infrastructure
 - Need-Based Aid
 - Student Success Programs

MSU-Bozeman Current Unrestricted Expenditures By Type, FY22 Actuals





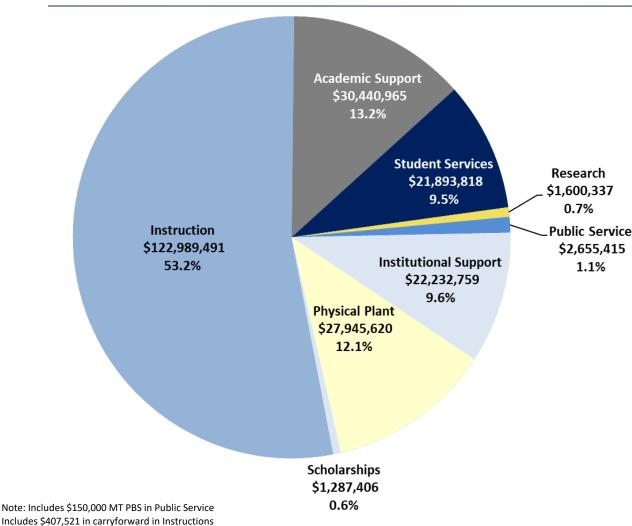
Net Current Unrestricted Total = \$231,045,811

Waivers Total (not included) = \$39,432,406

Note: Net of Tuition Waivers & Scholarships Carryforward included, but not recorded in MUS reports Source: BoR Annual Operating Reports

MSU-Bozeman Current Unrestricted Expenditures By Program, FY22 Actuals





Board of Regents Instruction Target = 50% MSU at 53.2%

Board of Regents Instruction, Academic Support, and Student Services Target = 70% MSU at 75.9%

Includes \$407,521 in carryforward in Instructions Source: MUS Operating Budget Reports



