ADDENDUM 1



1470 N. Roberts Street. Helena, MT 59601

Phone: 406.457.0360

www.slatearchitecture.com

Date: March 27th, 2023 Addendum #: 1

Project: MSU NAH 360 Lab and 324 Lab Renovation

Project #: 202141

To: All Plan Holders of Record

This Addendum is issued to inform bidders of clarifications to the plans & specifications. The additions, clarifications, and corrections contained herein shall be made to the Project Manual, Drawings, and Schedules for the above referenced project, and shall be included in the scope of work and proposals to be submitted. References made below to the Project Manual and Drawings shall be used as a general guide only. Bidder shall determine the extent of work affected by Addendum items.

QUESTIONS (Q) / CLARIFICATIONS (C):

- Q1. After reviewing specifications 12 24 00 and 12 24 10 and the drawings, we see curtain call-outs on the drawings but not shade callouts. Please clarify locations and types of windows/room treatments.
 - C1. Motorized laser shades are on the exterior and corridor windows. The laser curtains are on a track system and manually pulled. Reference to window shades vs curtains have been clarified in drawings A210 and A230. Both systems are covered in their respective spec sections and have been updated in the drawings and not owner provided, so are part of the bid.

DRAWING MODIFICATIONS/CLARIFICATIONS:

- 1) SHEET A210 FLOOR PLAN: this sheet in its entirety with the sheet attached. Modifications include;
 - a. References to 'LASER CURTAINS' at windows revised to indicate 'LASER WINDOW SHADES'
- 2) SHEET A230 ROOM 360 REFLECTED CEILING PLAN: this sheet in its entirety with the sheet attached. Modifications include:
 - a. References to 'LASER CURTAINS' at windows revised to indicate 'LASER WINDOW SHADES'
- 3) SHEET A510 INTERIOR ELEVATIONS & DOOR SCHEDULE: this sheet in its entirety with the sheet attached. Modifications include;
 - a. Valence panel added to Wall Cabinet W-1 to cover integrated cabinet lighting.

PRIOR APPROVALS

Review for prior approval is for general conformance with the plans and specifications. This review does not take the place of shop drawing review. All requirements of the Plans and Specifications must be met. This review does not relieve the Contractor of the responsibility for furnishing equipment and materials that meet the requirements of the Contract Documents.

Electrical Prior Approvals

SECTION	ITEM	APPROVED MANUFACTURER			
26 5119	LED Lighting	Lumen FX Inc.			

Mechanical Prior Approvals:

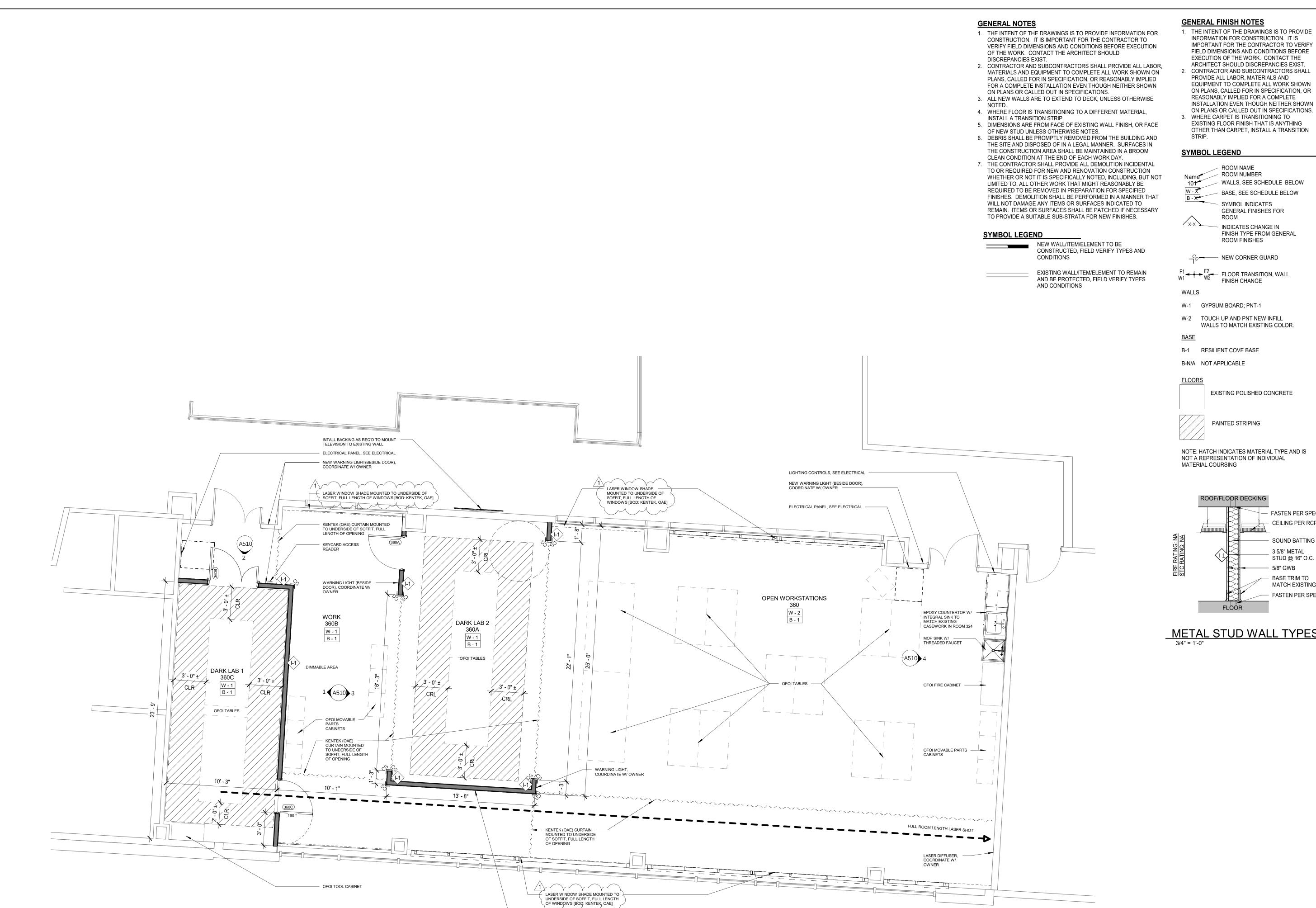
Prior approvals for equipment substitutions are based upon manufacturer's name only. No material submissions have been reviewed. Any substitutions shall meet the specification for the product specified. Any costs associated with electrical modifications necessary due to a product substitution shall be the responsibility of the mechanical contractor.

SECTION	ITEM	APPROVED MANUFACTURER			
23 3300	Misc. Balancing and Control Dampers	United Enertech			

ATTACHMENTS:

- 1) Sheet A210
- 2) Sheet A230
- 3) Sheet A510

END OF ADDENDUM 1



GYP WALL TO STRUCTURE W/ PAINT

GENERAL FINISH NOTES

- 1. THE INTENT OF THE DRAWINGS IS TO PROVIDE INFORMATION FOR CONSTRUCTION. IT IS IMPORTANT FOR THE CONTRACTOR TO VERIFY FIELD DIMENSIONS AND CONDITIONS BEFORE EXECUTION OF THE WORK. CONTACT THE
 - ARCHITECT SHOULD DISCREPANCIES EXIST. CONTRACTOR AND SUBCONTRACTORS SHALL PROVIDE ALL LABOR, MATERIALS AND EQUIPMENT TO COMPLETE ALL WORK SHOWN ON PLANS, CALLED FOR IN SPECIFICATION, OR REASONABLY IMPLIED FOR A COMPLETE INSTALLATION EVEN THOUGH NEITHER SHOWN
 - WHERE CARPET IS TRANSITIONING TO EXISTING FLOOR FINISH THAT IS ANYTHING OTHER THAN CARPET, INSTALL A TRANSITION

ROOM NAME ROOM NUMBER WALLS, SEE SCHEDULE BELOW BASE, SEE SCHEDULE BELOW

GENERAL FINISHES FOR ROOM

X-X INDICATES CHANGE IN FINISH TYPE FROM GENERAL ROOM FINISHES

→ NEW CORNER GUARD

F1 F2 FLOOR TRANSITION, WALL FINISH CHANGE

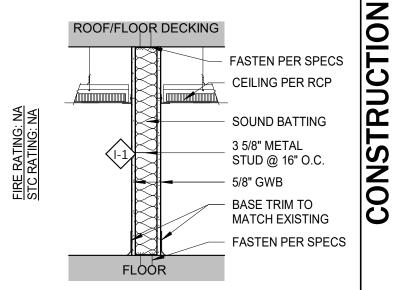
W-1 GYPSUM BOARD; PNT-1

WALLS TO MATCH EXISTING COLOR.

EXISTING POLISHED CONCRETE

PAINTED STRIPING

NOTE: HATCH INDICATES MATERIAL TYPE AND IS NOT A REPRESENTATION OF INDIVIDUAL MATERIAL COURSING




METAL STUD WALL TYPES

3/4" = 1'-0"

NORTH

DRAWN BY: RH, MVD

REVIEWED BY: SC REV. DESCRIPTION DATE 1 ADDENDUM 01 03/27/23



PPA#19-0174

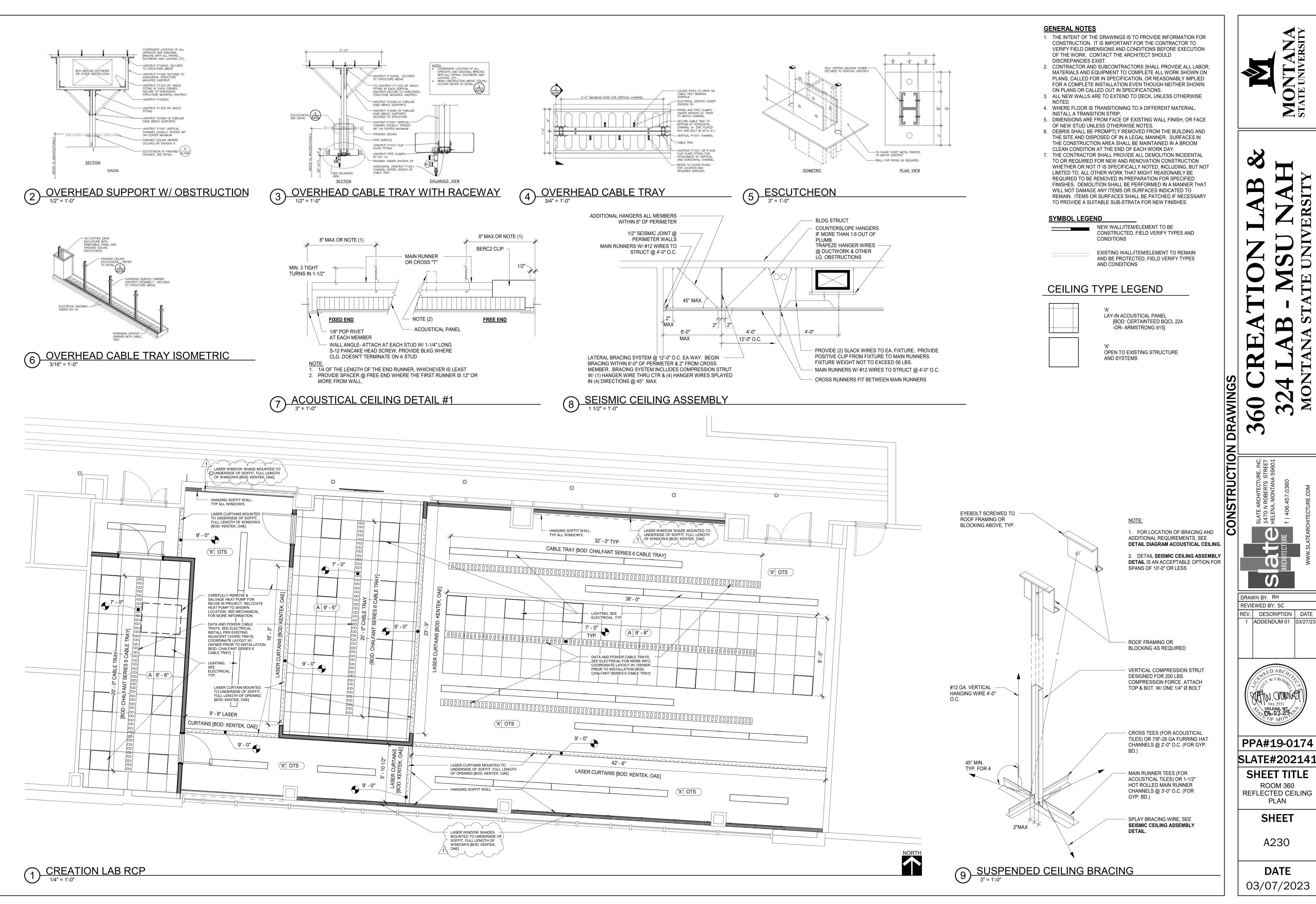
SLATE#202141 SHEET TITLE

FLOOR PLAN

SHEET

A210

DATE 03/07/2023





DRAWN BY: RH REVIEWED BY: SC

REV. DESCRIPTION DATE 1 ADDENDUM 01 03/27/23



PPA#19-0174

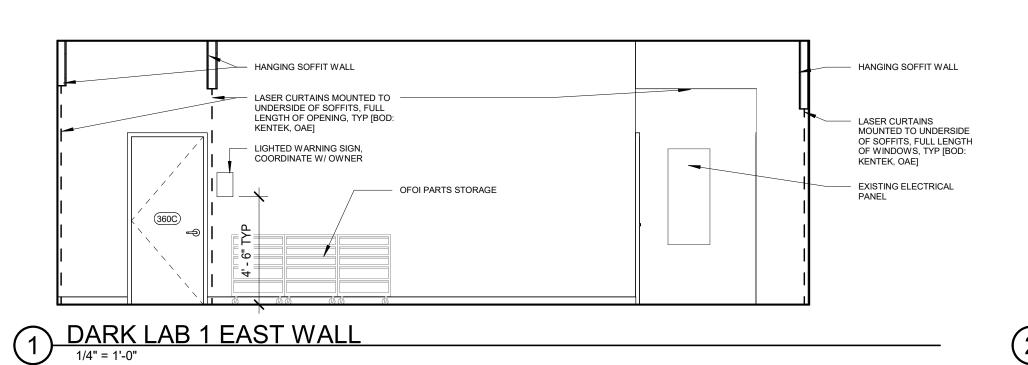
SHEET TITLE **ROOM 360**

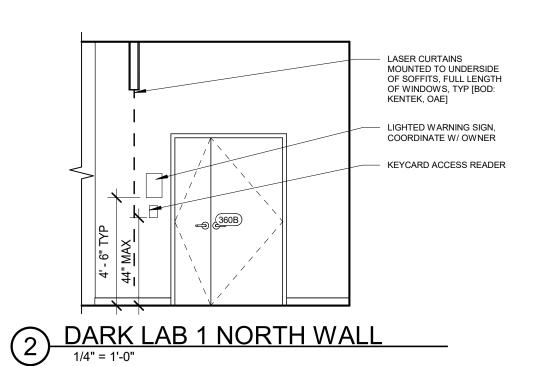
REFLECTED CEILING PLAN

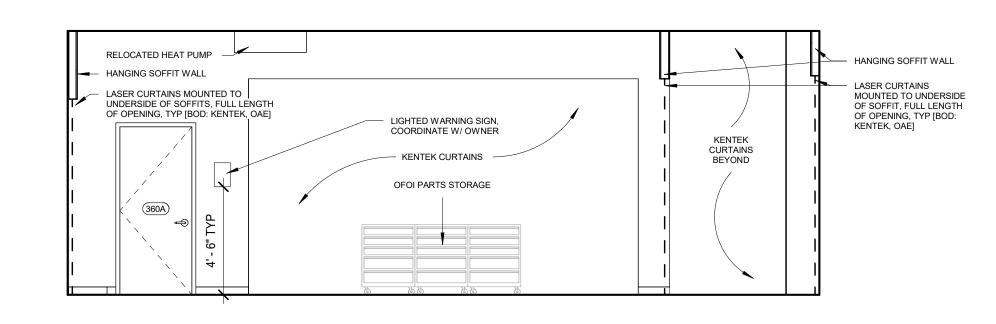
SHEET

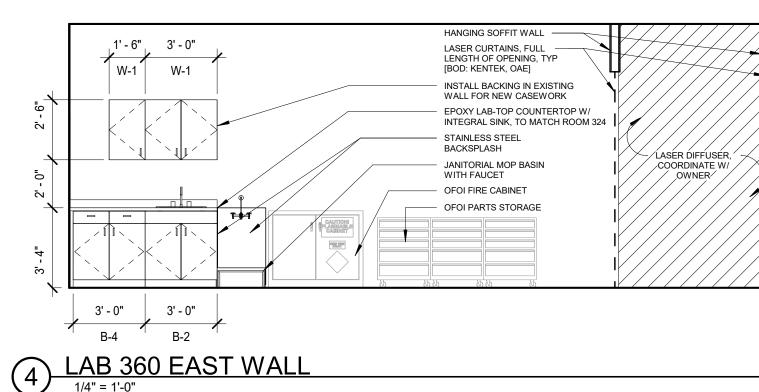
A230

DATE 03/07/2023



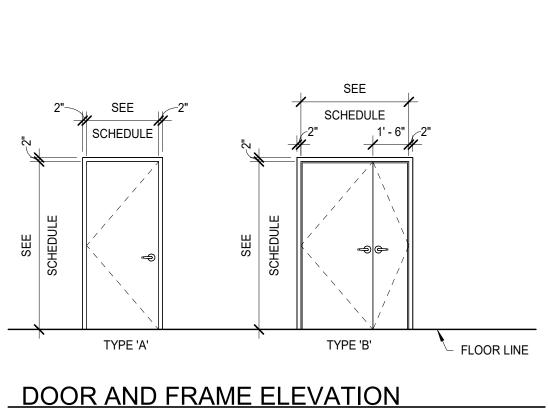






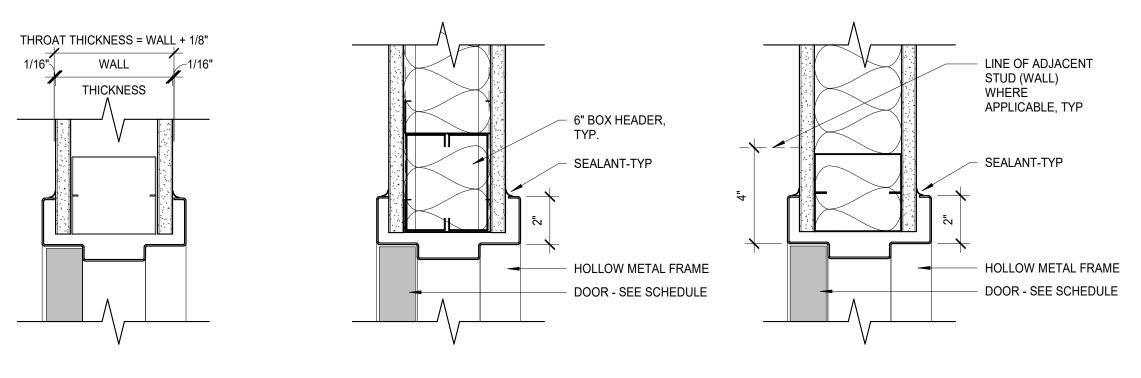
3 DARK LAB 2 WEST WALL

DOOR SCHEDULE													
		DOOR				FRAM	ME	GLAZING		DETAILS (C	ON A5/10)		
DOOR NO.	TYPE	THICKNESS	WIDTH	HEIGHT	MATERIAL	FINISH	MATERIAL	FINISH	TYPE	HARDWARE	HEAD	JAMB	COMMENTS
360A	Α	1 3/4"	3' - 0"	7' - 0"	HM	PNT	HM	PNT	-	H3	6	7	MATCH ADJACENT EXISTING
360B	В	1 3/4"	4' - 6"	7' - 0"	HM	PNT	HM	PNT	-	H1	6	7	MATCH ADJACENT EXISTING
360C	Α	1 3/4"	3' - 0"	7' - 0"	HM	PNT	HM	PNT	-	H2	6	7	180° DOOR SWING HINGES, MATCH ADJACENT EXISTING



HARDWARE SET - "H1" ACCESS LEAF - 3 PAIR HINGES - 1 CLOSER - EXTRA HEAVY DUTY ARM W/ HOLD OPEN - 1 CYLINDRICAL LEVER LOCKSET - STORAGE FUNCTION - 1 KEYCARD READER, COORDINATE W/ I.T. - 1 MANUAL FLUSH BOLT - TOP AND BOTTOM - 2 KICKPLATE - 2 WALLSTOPS - 2 SETS OF SILENCERS - 1 WARNING LIGHT
HARDWARE SET - "H2" FULL SWING STORAGE - 1 1/2 PAIR HINGES - FULL SWING - 1 CLOSER - EXTRA HEAVY DUTY ARM W/ HOLD OPEN, FULL SWING - 1 CYLINDRICAL LEVER LOCKSET - STORAGE FUNCTION - 1 WALLSTOP - 1 SET OF SILENCERS - 1 WARNING LIGHT
HARDWARE SET - "H3" PASSAGE - 1 1/2 PAIR HINGES - 1 CYLINDRICAL LEVER LOCKSET - PASSAGE FUNCTION - 1 WALLSTOP - 1 SET OF SILENCERS - 1 WARNING LIGHT

HARDWARE SCHEDULE



5 FRAME THROAT DETAIL 6 DOOR DETAIL - HM HEAD 7 DOOR DETAIL - HM JAMB
3" = 1'-0" DOOR DETAIL - HM JAMB

GENERAL NOTES

- 1. THE INTENT OF THE DRAWINGS IS TO PROVIDE INFORMATION FOR CONSTRUCTION. IT IS IMPORTANT FOR THE CONTRACTOR TO VERIFY FIELD DIMENSIONS AND CONDITIONS BEFORE EXECUTION OF THE WORK. CONTACT THE ARCHITECT SHOULD DISCREPANCIES EXIST.
- 2. CONTRACTOR AND SUBCONTRACTORS SHALL PROVIDE ALL LABOR, MATERIALS AND EQUIPMENT TO COMPLETE ALL WORK SHOWN ON PLANS, CALLED FOR IN SPECIFICATION, OR REASONABLY IMPLIED FOR A COMPLETE INSTALLATION EVEN THOUGH NEITHER SHOWN ON PLANS OR CALLED OUT IN SPECIFICATIONS.
- 3. ALL NEW WALLS ARE TO EXTEND TO DECK, UNLESS OTHERWISE NOTED.

CLEAN CONDITION AT THE END OF EACH WORK DAY.

- 4. WHERE FLOOR IS TRANSITIONING TO A DIFFERENT MATERIAL, INSTALL A TRANSITION STRIP.
- 5. DIMENSIONS ARE FROM FACE OF EXISTING WALL FINISH, OR FACE
- OF NEW STUD UNLESS OTHERWISE NOTES. 6. DEBRIS SHALL BE PROMPTLY REMOVED FROM THE BUILDING AND THE SITE AND DISPOSED OF IN A LEGAL MANNER. SURFACES IN

THE CONSTRUCTION AREA SHALL BE MAINTAINED IN A BROOM

7. THE CONTRACTOR SHALL PROVIDE ALL DEMOLITION INCIDENTAL TO OR REQUIRED FOR NEW AND RENOVATION CONSTRUCTION WHETHER OR NOT IT IS SPECIFICALLY NOTED, INCLUDING, BUT NOT LIMITED TO, ALL OTHER WORK THAT MIGHT REASONABLY BE REQUIRED TO BE REMOVED IN PREPARATION FOR SPECIFIED FINISHES. DEMOLITION SHALL BE PERFORMED IN A MANNER THAT WILL NOT DAMAGE ANY ITEMS OR SURFACES INDICATED TO REMAIN. ITEMS OR SURFACES SHALL BE PATCHED IF NECESSARY TO PROVIDE A SUITABLE SUB-STRATA FOR NEW FINISHES.

SYMBOL LEGEND

NEW WALL/ITEM/ELEMENT TO BE CONSTRUCTED, FIELD VERIFY TYPES AND CONDITIONS

EXISTING WALL/ITEM/ELEMENT TO REMAIN AND BE PROTECTED, FIELD VERIFY TYPES AND CONDITIONS

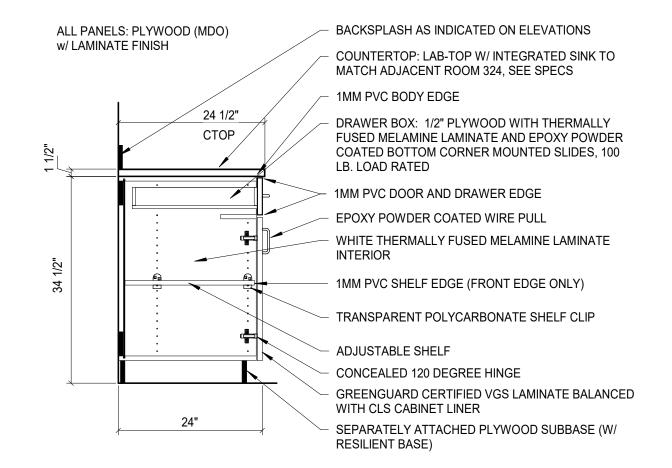
10 W-1 (WALL CABINET TYP)

3/4" = 1'-0"

CEILING HEIGHT

FIELD VERIFY

84" A.F.F.



ALL PANELS: PLYWOOD (MDO) w/ LAMINATE FINISH

1MM PVC BODY EDGE

STEEL SHELF CLIP

LAMINATE INTERIOR

ADJUSTABLE SHELF

LAMINATE BOTTOM

GREENGUARD CERTIFIED VGS

1MM PVC DOOR EDGE

CONCEALED 120 DEGREE HINGE

GREENGUARD CERTIFIED VGS LAMINATE

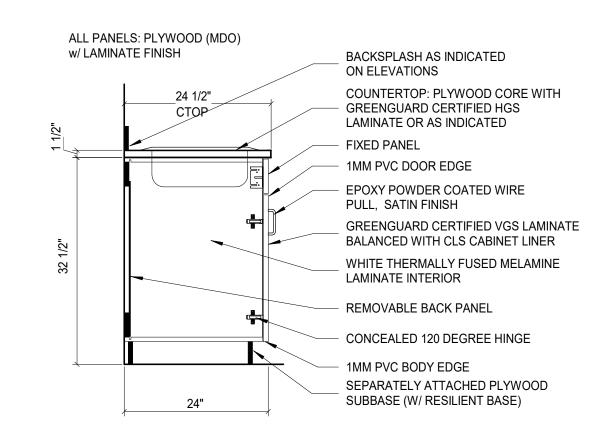
BALANCED WITH CLS CABINET LINER

WHITE THERMALLY FUSED MELAMINE

1MM PVC SHELF EDGE (FRONT EDGE ONLY)

EPOXY POWDER COATED WIRE PULL, SATIN FINISH

8 B-2 (DOOR DRAWER COMBO)



9 B-4 (SINK BASE W/ FIXED PANEL)


3/4" = 1'-0"

DRAWING 09 3

CONSTRUC

DRAWN BY: RH

REVIEWED BY: SC REV. DESCRIPTION DATE 1 ADDENDUM 01 03/27/23



SHEET TITLE INTERIOR

ELEVATIONS & DOOR SCHEDULE

SHEET

A510

DATE 03/07/2023

PPA#19-0174 **SLATE#202141**