
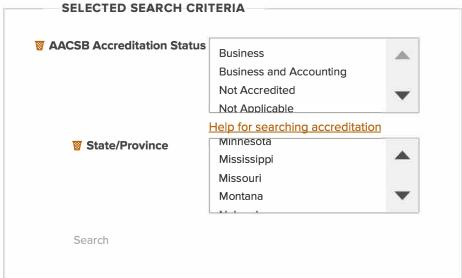
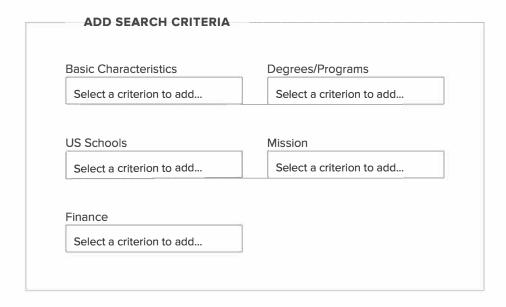




School Profile Search







Search Criteria

- The school completed the 2015-16 survey
- State/Province selected = MT

Search Results

3 schools matching your criteria were found. Click on a school name to see its complete profile.

School				2015-16 Survey Data							
School Name	AACSB Accred. Status	Inst. Control	Degree Levels Offered								
			UG	M,gen	M,spc	Doc	UG	МВА	UG	МВА	
Montana State University - College of Business	Business	Public	×		×		6,250		15,365		6,839,847
Montana State University-Billings, College of Business	Business	Public	x				5,807		17,842		2,963,446
Montana, University of - School of Business Administration	Business and Accounting	Public	x	×	Х		7,176	9,248	23,741	28,647	9,026,749

Degree Levels Offered - Data not available for all schools

UG Undergraduate **M,gen** Masters, Generalist **M,spc** Masters, Specialist

Doc Doctoral

Copyright © 2017 AACSB International





Montana State University - College of Business

This report is based on the 2015-16 survey. This school completed the 2015-16 survey.

Only schools that participated in the **2015-16 AACSB Business School Questionnaire (BSQ)** will display data in most fields below. For more information on data in these profiles, contact datadirect@aacsb.edu or knowledge.services@aacsb.edu.

When you are done with this profile, you may close this window, or you may start a new search in this window.

General Information

All Schools	
Institution Name	Montana State University - College of Business
Street Address	412 Reid Hall
	PO Box 173040
City	Bozeman
State	МТ
Zip	59717-0306
Country	United States
Accreditation Status	Business
US Schools Only	
Institution Control	Public

For help with General and Scholarly Orientation Codes, please click here

All Schools	
URL	http://www.montana.edu/business/
General Orientation	BPA-1
Scholarly Orientation	BPB-4
Academic Year	Semester

Page 3 of 7

Enrollment

Enrollment	
Full Time Enrollment, Undergraduate	1,175
Full Time Enrollment, Masters	27
Full Time Enrollment, Doctors	
Part Time Enrollment, Undergraduate	173
Part Time Enrollment, Masters	5
Part Time Enrollment, Doctors	
Percent of Undergraduate Students from Host Country	99.93
Percent of Masters Students from Host Country	100.00
Percent of Doctoral Students from Host Country	

Degrees and Programs

Degrees and Programs		
Average GMAT scores, Masters	394.0	
Average GMAT scores, Doctors		
Number of degrees conferred, Undergraduate	229	
Number of degrees conferred, Masters	29	
Number of degrees conferred, Doctors		

Undergraduate Programs by Discipline and Vehicle

Field/Discipline	Full-Time	Part-Time	Evenings and Weekends	Distance Education	Off Campus	Online	Partnership	1-Year
General Bus	х	x						

Masters Programs by Discipline and Vehicle

Field/Discipline	Full-Time	Part-Time	Evenings and Weekends	Distance Education	Off Campus	Online	Partnership	1-Year
Accounting	X	×						

Doctorate Programs by Discipline and Vehicle

Faculty

	Faculty	
AACSB-MSUcombined-5-30-17	Faculty 5/30/17	Page 5 of 7 31

Number of FTE Faculty (FT + PT)	56.33
Percent of FT Faculty with Doctoral Degrees	77.4
Student / Faculty Ratio (Undergraduate)	20.86
Student / Faculty Ratio (Masters)	0.48
Student / Faculty Ratio (Doctors)	
Number of Participating Faculty	39
Number of Supporting Faculty	23

Student / Faculty Ratio (Undergraduate) -

Number FT Undergraduate Students per FTE Faculty

Student / Faculty Ratio (Masters) -

Number FT Masters Students per FTE Faculty

Student / Faculty Ratio (Doctors) -

Number FT Doctorate Students per FTE Faculty

Participating faculty -

Those who are participants in the life of the school beyond direct teaching involvement

Supporting faculty -

Not participants in the life of the school beyond direct teaching involvement

Finance

Finance	
Currency Used	USD-United States Dollars
Operating Budget	6,839,847
Operating Budget per FT faculty member	220,640

Finance: Tuition

	Tuition	
Tuition and Fees-Undergrad: Out of country		15,365
Tuition and Fees-Undergrad: Out of state AACSB-MSUcombined-5-30-17	5/30/17	15,365 Page 6 of 7

5/30/2017 DataDirect - General

Tuition and Fees-Undergrad: In state	6,250
Tuition and Fees-MBA: Out of country	
Tuition and Fees-MBA: Out of state	
Tuition and Fees-MBA: In state	

Copyright © 2017 AACSB International