Wheatland County Youth Fair 2023

Harlowton, Montana

69th Annual Fair Entry Book

** WCYF will not accept liability for animals.

Participants are responsible for animals. Security is not provided.

The main purpose of the Wheatland County Youth Fair is educational. The Fair Board strives to develop a spirit of friendly competition and good sportsmanship among the participating youth. Another purpose is to give the youth a deeper interest in their ranches and homes which leads to an appreciation for better crops, livestock and homemaking skills. In addition, the Wheatland County Youth Fair Board desires to offer our youth opportunities for making their own constructive decisions and to offer a challenge toward greater accomplishments. Participation shall not be denied on the basis of race, color, religion, sex, national origin, disability, sexual orientation, marital or family status, or political beliefs. Persons with disabilities should contact the Extension Office at 632-4728 at least 10 working days prior to the event so that proper consideration can be given to the request.

2023 Schedule of Events

Monday, July 17	Last Day for Entries			
	**LATE ENTRIES WILL NOT BE ACCEPTED*	**		
Monday, July 24	5:00pmfor all Contestants			
Wednesday, Aug 2	9:00am	Small Animal Judging		
	12:00pm	Check in Indoor Items		
	12:30pm	Interview Judging Begins		
Thursday, Aug 3	8:30am	Horse Show		
Friday, Aug 4	7:00am	Livestock Weigh-In		
	8:30am	Judging Begins		
	4:30pm	Buyers Dinner		
	5:30pm	Livestock Auction		
There will not be a dance this year				
Concessions will be available each day.				
	Awards will be given during the fair			

Wheatland County Commissioners

Jeff Sell	District 1
Adam Jones	District 3

Larry Berg... District 2

Wheatland County Youth Fair Board

President	Lysee Gaugler
Vice President	Shawn Peters
Secretary	Bethany Cooney
Extension Agent	Mandie Reed
FFA Advisor	Brent Beley

Board Member	Christy Jones
Board Member	Julie Powers
Board Member	Jenny Peters
Board Member	vacant
Board Member	vacant

Committees

Horse Show Chairperson	Christy Jones
Indoor Exhibits Chairpersons	Bethany Cooney, Lysee Gaugler
Small Animal Chairperson	Mandie Reed
Livestock Chairperson	Shawn Peters
Awards	Bethany Cooney

2023 General Rules

1. Fair entries are due by July 17th, 2023. Late entries will not be accepted.

***On-line web based fair entry program.

Go to http://wcyf.fairentry.com ***

Paper forms will be accepted only on a limited basis.

Any questions regarding entries to the Wheatland County Youth Fair should be directed to the fair board members.

- 2. No persons may exhibit in competition for premiums later than the first youth fair following their high school graduation.
- 3. The Wheatland County Youth Fair will allow competitive exhibits from youth residing in all of Wheatland County and those areas outside of Wheatland County as are described as follows:
 - West: To include the Musselshell drainage area
 - East: To include Ryegate and the Ryegate School District

North: Bounded by the Buffalo Canyon Road

South: To include Melville and the Melville School District

Any exceptions to area boundaries are at the discretion of the Fair Board. Contact Board President regarding questions.

4. Divisions are defined as:

Junior Division: Exhibitors 8 years and under by the first day of the fair Intermediate Division: Exhibitors 9-12 years by the first day of the fair Senior Division: Exhibitors 13 years and older by the first day of the fair and no later than the first year after high school

- 5. Wheatland County Youth Fair is an open fair no enrollment in 4-H or FFA programs necessary.
- 6. Attire should be neat and clean. Please read general rules for each section for specific dress code.
- 7. The Fair Board reserves the right to clarify the intent of all rules. Fair Board decisions are final.
- 8. All exhibitors and attendees of the Wheatland County Youth Fair shall demonstrate excellent sportsmanship, respect, and manners.

Notes

Wheatland County Youth Fair Livestock Department

Livestock Premium Points Blue 6 Red 4 White 2

2023 General Livestock Rules

- 1. All market/breeding livestock must be shown in the arena. Unmanageable animals as determined by the Livestock committee or judge will not be permitted to show and no premium money will be paid to them.
- 2. All livestock entered in the auction must also be entered in the Market and Showmanship Classes. Junior livestock exhibitors may enter appropriate Showmanship Contest, however, there is no Junior Round-Robin.
- 3. Stalls will be assigned by the Fair Board.
- 4. Stalls must be kept clean at all times. Failure to clean stall may result in loss of premiums.
- 5. Each person exhibiting livestock should bring enough feed and hay for their exhibits. Exhibitors should bring their own feed troughs, pails and other equipment.
- 6. Stalls and bedding will be furnished by the fair.
- 7. Livestock exhibited must be owned by the exhibitor or the immediate family, and entered in the name of the exhibitor, and be plainly marked for identification with a stall sign during the fair. Market livestock must be selected, in the possession of the exhibitors, tagged and weighed by the following dates: Beef 1st Saturday of January of current year Hog, Lambs, Goats 3rd Saturday of May of current year or as scheduled by the Wheatland County Fair Board.
- 8. Exhibitors may only have one entry in each class.
- Only the exhibitor will be permitted to fit and care for animals on exhibit unless good reason is presented for the necessity of other arrangements to be made before showing. Abuse of this rule after a warning will mean dismissal from the Showmanship Contest.
- 10. Plaques and other prizes may be awarded. No prizes will be awarded unless deserving of award. All prizes and premiums will be awarded at the judges' discretion.
- 11. Market sale order is as follows: 1)Grand Champion and Reserve Champion may choose place in sale order 2)All blue ribbon livestock 4)All red ribbon livestock 5)All white ribbon livestock. Market beef, hogs, lambs and goats' sale order within each ribbon division will be randomly selected.
- 12. All animals sold at the sale become the property and responsibility of the buyer, but will be cared for and delivered at buyer's request. All feed costs will be reimbursed by buyer.
- 13. If there are enough animals entered to warrant further division of livestock classes listed, these breakdowns will be made at the discretion of the livestock committee and/or judge on fair day.
- 14. Exhibitors can only sell one beef or a combination of two small animals (hog, lamb or goat).
- 15. Dress should be WHITE, long-sleeved, collared shirt; closed toe shoes or boots (no tennis shoes); BLACK pants. Western hats are optional. Exhibitor must be neat and clean.
- 16. Every youth exhibiting livestock is automatically entered into the herdsman contest. "The Livestock Herdsmanship Award" will be given to one junior, one intermediate and one senior exhibitor. The basis of the award is superior neatness of animal and stall, sportsmanship, handling and management of their livestock and courtesy towards the public. Evidence of parental aid during the show will be up to the discretion of the judges.
- 17. One exhibitor can enter only one animal in the Round-Robin showmanship contest. If the exhibitor has been judged champion showman in more than one livestock class they will choose the class in which they will enter the Round-Robin Showmanship contest. The alternate showman in the other class will be allowed to enter the Round-Robin contest. Junior exhibitors are excluded from the Livestock Round-Robin Showmanship contest.
- 18. Educational displays are encouraged with exhibitors' projects.
- 19. Junior division exhibitor will not be allowed to show dairy, beef or swine; except as allowed in bum calf or bum piglet classes.
- 20. Show class order will be Swine, Beef, Dairy, Sheep and Goats. Classes start with showmanship in each division followed by market, feeder and breeding.
- 21. All market animals must meet the Food and Drug Administration regulations governing management and safety practices.
- 22. Approved drug withdrawal times from vaccines, health aides and growth stimulants must be followed. An "Acknowledgement of Livestock Policies" form must be signed for all market animals. No tranquilizers in any form may be administered to any animals at the fair. Animals that have not met these standards will not be allowed to sell during any authorized fair related sale. Animals that need additional withdrawal time from a veterinary treatment injection must be reported prior to the fair on the "Livestock Drug Withdrawal" form. These animals will be announced prior to the sale. The seller will take the animal home to finish the wait period then deliver the animal to the buyer's choice of slaughter destinations (within 100 miles).

23. A 2% scale variance will be acknowledged at weigh in.

Division – BEEF

- 1. This division is open to all beef breeds: registered, purebreds, grades or crossbreds.
- 2. Market beef entries are limited to steers or spayed heifers born no earlier than January 1st of the year preceding the fair.
- 3. Market beef must be selected, obtained, tagged, and under the care of the exhibitor by the 1st Saturday of January of the current year.
- 4. Market beef must weigh at least 950 pounds at time of fair weigh-in. Beef weighing 950 to 1450 pounds can sell at true weight. Beef over 1450 pounds will be sold at 1450 pounds.
- 5. Market beef weighing under 950 pounds will be put in the feeder class. Feeder beef will not be sold at the fair auction.
- 6. The Livestock committee and/or judge may divide the market classes by weight if numbers warrant. Breeding classes may be divided by breed or combined if numbers warrant (i.e. Purebred and cross breed female under 1 combined).
- 7. Only one market beef may be shown and sold per exhibitor.

<u>Class No.</u>	Description
100	Market Beef
105	Feeder Beef
200	Breeding Beef-Purebred-Female under 1 year old
201	Breeding Beef-Purebred-Female 1 year and under 2
202	Breeding Beef-Purebred-Female 2 and over
203	Breeding Beef-Purebred-Cow/Calf pair
204	Breeding Beef-Crossbred-Female under 1 year old
205	Breeding Beef-Crossbred-Female 1 year and under 2
206	Breeding Beef-Crossbred-Female 2 and over
207	Breeding Beef-Crossbred-Cow/Calf pair
208	Breeding Beef-Exotic-List Breed
209	Beef-Bum Calf Open to junior division only (Showmanship). Calves will not be sold at auction.

Division – DAIRY

- 1. This division is open to all dairy breeds: registered, purebreds, grades or crossbreds.
- 2. The Livestock committee and/or judge may divide or combine the classes if numbers warrant.

Class No.	Description			
200	Dairy-Purebred-Female under 1 year old			
201	Dairy-Purebred-Female 1 year and under 2			
202	Dairy-Purebred-Female 2 and over			
203	Dairy-Purebred-Cow/Calf pair			
204	Dairy-Crossbred-Female under 1 year old			
205	Dairy-Crossbred-Female 1 year and under 2			
206	Dairy-Crossbred-Female 2 and over			
207	Dairy-Crossbred-Cow/Calf pair			
208	Dairy-Exotic-List Breed			
200	Dain, Rum Calf, Open to junior division only (Showmanshin). Calves will r			

209 Dairy-Bum Calf *Open to junior division only* (Showmanship). Calves will not be sold at auction.

- 1. This division is open to all market barrows or market gilts regardless of breed.
- 2. Market swine must weigh at least 210 pounds at time of fair weigh-in. Swine weighing 210 to 340 pounds can sell at true weight. Swine weighing 340 pounds and over will sell at 340 pounds.
- 3. Market swine weighing under 210 pounds will be put in the feeder swine class. Feeder swine will not be sold at the fair auction.
- 4. The Livestock committee and/or judge may divide the market class by weight if numbers warrant.
- 5. Market swine must be selected, obtained, tagged, and under the care of the exhibitor by the 3rd Saturday of May of the current year.
- 6. Swine may be oiled or powdered for showmanship class.

<u>Class No.</u>	Description
100	Market Swine
105	Feeder Swine
209	Swine-Bum Piglet Open to junior division only (Showmanship). Piglets will not be sold at auction.

Division – SHEEP

- 1. All market and feeder lambs will be shorn.
- 2. This division is open to all ewes or wethers regardless of breed.
- 3. Market and feeder lambs must have been born after January 1st of the current year.
- 4. Market lambs must weigh at least 90 pounds at time of fair weigh-in. Lambs weighing between 90 and 160 pounds can sell at true weight. Lambs weighing 160 pounds and over will sell at 160 pounds.
- 5. Market lambs weighing under 90 pounds will be put in the feeder lamb class. Feeder lambs will not be sold at the fair auction.
- 6. Market sheep must be selected, obtained, tagged and under the care of the exhibitor by the 3rd Saturday of May of the current year.
- 7. All ewe lambs must have Scrapies tag.
- 8. Sheep entered in breeding classes will be judged upon breed type and characteristics, quality and development for age.
- 9. Sheep entered as breeding stock cannot be shown as market lambs.
- 10. The Livestock committee and/or judge may divide the market classes by weight if numbers warrant. Breeding classes may be divided by breed or combined if numbers warrant (i.e. Purebred and crossbred ram lambs combined).
- 11. Sheep may be washed for showmanship class.
- 12. Exhibitors nine (9) years of age and older by the first day of the fair (intermediates) will not be allowed to have halters on their lambs in the show ring. Exhibitors eight (8) years of age and under by the first day of the fair (juniors) have the option of using a halter or not on their lambs.

Class No.	Description
100	Market Lambs – Singles
101	Market Lambs – Pen of three
105	Feeder Lambs – Singles
106	Feeder Lambs – Pen of three
200	Breeding Sheep – Purebred - Ram Lamb
201	Breeding Sheep – Purebred - Ewe Lamb
202	Breeding Sheep – Purebred - Ram over 1 year of age
203	Breeding Sheep – Purebred - Ewe over 1 year of age
204	Breeding Sheep – Crossbred – Ram Lamb
205	Breeding Sheep – Crossbred – Ewe Lamb
206	Breeding Sheep – Crossbred – Ram over 1 year of age
207	Breeding Sheep – Crossbred – Ewe over 1 year of age

Division – GOATS

- 1. Market and feeder kids must have been born after January 1st of the current year.
- 2. Market kids must weigh at least 50 pounds at time of fair weigh-in.
- 3. Market kids weighing under 50 pounds will be put in the feeder kid class. Feeder kids will not be sold at the fair auction.
- 4. Market kids must be selected, obtained, tagged and under the care of the exhibitor by the 3rd Saturday of May of the current year.
- 5. All nanny goats must have Scrapies tag.
- 6. Goats entered in breeding classes will be judged upon breed type and characteristics, quality and development for age.
- 7. Goats entered as breeding stock cannot be shown as market kids.
- 8. The Livestock committee and/or judge may divide the market classes by weight if numbers warrant. Breeding classes may be divided by breed or types or combined if numbers warrant (i.e. meat kids and dairy kids combined).

- 100 Market Kid Single
- 101 Market Kid Pen of three
- 105 Feeder Kid Single
- 106 Feeder Kid Pen of three
- 200 Breeding Goat Meat Kid
- 201 Breeding Goat Meat Billy over 1
- 202 Breeding Goat Meat Nanny over 1
- 203 Breeding Goat Dairy Kid
- 204 Breeding Goat Dairy Billy over 1
- 205 Breeding Goat Dairy Nanny over 1

Department – SHOWMANSHIP – Livestock

- 1. All livestock entered in the auction must also be entered in the Showmanship Classes
- 2. Senior and Intermediate grand champion showmanship winners in beef, dairy, swine, sheep, goat and horse are entered into the Round-Robin Showmanship Contest. The Round-Robin Showmanship Contest is held the afternoon of the livestock show (Saturday). Only contestants receiving a Grand or Reserve may participate in the Round Robin. The animal used for the Round Robin must be the same animal that was used for Showmanship.
- 3. One exhibitor can enter only one animal in the Round-Robin showmanship contest. If the exhibitor has been judged champion showman in more than one livestock class they will choose the class in which they will enter the Round-Robin Showmanship contest. The reserve champion showman in the other class will be allowed to enter the Round-Robin contest. ** Junior exhibitors are excluded from the Livestock Round-Robin Showmanship contest.

Description

Beef Showmanship - Intermediate Beef Showmanship - Senior Dairy Showmanship - Intermediate Dairy Showmanship - Senior Swine Showmanship - Intermediate Swine Showmanship - Senior Sheep Showmanship - Junior ** Sheep Showmanship - Intermediate Sheep Showmanship - Senior Goat Showmanship - Junior ** Goat Showmanship - Intermediate Goat Showmanship - Senior

Wheatland County Youth Fair Small Animal

Small Animal Premium Points Blue 4 Red 3 White 2

2023 General Small Animal Rules

- All cages and pens must be kept clean during the show. Areas around cages or pens must be cleaned at the end of the show. Failure to do so may result in loss of premiums. Pen availability and appropriateness is limited. Please be prepared to provide your own small animal pen.
- 2. Unmanageable animals as determined by the small animal committee or judge will not be permitted to show and no premium money will be paid to them. All animals must be under control and non-disruptive during the judging.
- 3. Dress should be WHITE, long-sleeved, collared shirt; closed toe shoes or boots (no tennis shoes); BLACK pants. Western hats are optional. Exhibitor must be neat and clean.
- 4. Only the exhibitor will be permitted to fit and care for animals on exhibit unless good reason is presented for the necessity of other arrangements to be made before showing. Abuse of this rule after a warning will mean dismissal from the Showmanship Contest.
- 5. Plaques and other prizes may be awarded. No prizes will be awarded unless deserving of award. All prizes and premiums will be awarded at the judges' discretion.
- 6. Every youth exhibiting small animals is automatically entered into the herdsman contest. "The Small Animal Herdsmanship Award" will be given to one junior, one intermediate and one senior exhibitor. The basis of the award is superior neatness of animal and pen, sportsmanship, handling and management of their small animals and courtesy towards the public. Evidence of parental aid during the show will be up to the discretion of the judges.
- 7. Grand Champion showmen in Rabbits, Dogs, Poultry, and Cats are automatically entered into the Round-Robin Showmanship Contest. An exhibitor can enter only one animal in the Round-Robin showmanship contest. If the exhibitor has been judged champion showman in more than one small animal class they will choose the class in which they will enter the Round-Robin Showmanship contest. The reserve showman in the other class will be allowed to enter the Round-Robin contest.
- 8. Educational displays are encouraged.
- 9. No treats will be allowed to be given to animals while they are being shown in any class; exceptions will be announced by the judge.
- 10. Small animals are excused from the fair grounds at the conclusion of the small animal show. Small animals are not allowed to stay overnight at the fairgrounds. Approval from the small animal chairperson is required if an animal needs to be removed prior to the end of the small animal show.
- 11. One rabbit or poultry that has been an exhibit at the current fair will be allowed to be sold at the livestock auction on Saturday.

Division - RABBITS

- 1. Any variety or breed of rabbit may be shown.
- 2. Pen shall bear name and type of rabbit (meat, fur or show).
- 3. Educational and display classes available.

<u>Class</u> Buck, 8 months and over Doe, 8 months and over Buck, under 8 months Doe, under 8 months Doe and litter Educational Display Other item made for rabbit

Division – DOGS

- 1. All dogs are eligible. AKC registration not necessary.
- 2. Showmanship and utility classes judged according to AKC rules for dog obedience.
- 3. Dogs must be in good health and a current certificate of rabies, distemper, hepatitis, lepto and parvo vaccinations must be furnished before the show.
- 4. Dogs must be crated or on leash at all times except when being judged.
- 5. Educational and display classes available.
- 6. Definitions:

Sub-Novice: Entirely on a leash. Heel, figure eight, stand for examination, recall, long sit (1 minute), long down (3 minutes)

Novice: On leash: Heel, figure eight Off Leash: stand for examination, heel, recall, long sit (1 minute), long down (3 minutes)

Graduate Novice: Off leash: Heel, stand for examination, figure eight, recall, drop on recall, long sit (3 minutes with handler out of sight), long down (5 minutes with handler out of sight) Puppy: any dog less than 1 year old

Class Sub-Novice Novice Graduate Novice Fun obstacle course Puppy class Educational display in area of interest in dogs Other item made for dogs

Division - POULTRY

- 1. Coop shall bear name and type of poultry.
- 2. Birds entered as individuals cannot be competing in trio or vice versa.
- 3. Educational and display classes available.
- 4. Definitions:

Old Trio-1 male poultry over 1 year old plus two female poultry over 1 year old Young Trio-1 male poultry under 1 year old plus two female poultry under 1 year old

	Male 1YO+	Male <1YO	Female 1YO+	Female <1YO	Old Trio	Young Trio
Chickens	х	х	х	x	х	х
Ducks	х	х	х	х	х	х
Turkeys	х	х	х	х	х	х
Geese	х	х	х	х	х	х
	_					

Other Poultry - By approval of fair board only

Educational display in area of interest in poultry

Division - CATS

- 1. All cats must be brought in a carrier.
- 2. All cats must be removed from the fairgrounds after the judging.
- 3. Proof of vaccinations for distemper and rabies are required before the fair.
- 4. Cats must be in a harness and controlled at all times.
- 5. Educational and display classes available.

<u>Class</u>

Cat, 2 month to 2 years Cat, over 2 years Educational display in area of interest of cats Other Item made for cats

Division - POCKET PETS

- 1. Pocket pets are considered to be any small animal, bird, reptile or other creature not already defined in other Small Animal divisions.
- 2. Interview judging will be conducted for all exhibitors. Judging will be on the exhibit, not on conformation.
- 3. All pocket pets must be confined to an escape proof cage suitable for that particular species. Exhibitors must provide their own cages.
- 4. Pocket pets do not participate in showmanship or the Round-Robin.
- 5. Educational and display classes available.

<u>Class</u> Pocket Pet Educational Display Other item made for your pocket pet

Department – SHOWMANSHIP – Small Animal

- 1. All small animals entered in the auction must also be entered in the Showmanship Classes
- 2. Grand champion showmanship winners in rabbit, poultry, dog, and cat are entered into the Round-Robin Showmanship Contest. The Round-Robin Showmanship Contest is held after the small animal show.
- 3. One exhibitor can enter only one animal in the Round-Robin showmanship contest. If the exhibitor has been judged champion showman in more than one small animal class they will choose the class in which they will enter the Round-Robin Showmanship contest. The reserve champion showman in the other class will be allowed to enter the Round-Robin contest.

Description

Rabbit Showmanship - Junior Rabbit Showmanship - Intermediate Rabbit Showmanship - Senior Poultry Showmanship - Junior Poultry Showmanship - Intermediate Poultry Showmanship - Senior Dog Showmanship - Junior Dog Showmanship - Intermediate Dog Showmanship - Senior Cat Showmanship - Junior Cat Showmanship - Intermediate Cat Showmanship – Senior

Wheatland County Youth Fair

Horse Show

Horse show points, ribbons and premiums are as follows:

oints	Ribbon
. 5	Blue
. 4	Red
. 3	White
. 2	Yellow
. 1	Green
.75	Pink
	5 4 3 2 1

2023 General Horse Rules

- 1. The decision of the judge is final.
- 2. The judge will give any specific instructions at the beginning of each class.
- 3. All complaints must be in writing and submitted to the Horse Show chairperson. Complaints will be adjudicated by the horse show committee. All decisions of the horse show committee in resolving complaints are final.
- 4. Any contestant who is coached or assisted by another person inside or outside of the arena after the class has begun will be disqualified for that class.
- 5. Horses do not have to be owned by the rider.
- 6. As soon as the horse show has begun, horses cannot be changed for an event unless approved by the horse show chairperson.
- 7. A horse cannot be used more than once in a class.
- 8. Horses considered unmanageable, unsafe or lame by the judge and/or the horse show committee will be pulled from the competition.
- 9. A rider may enter more than one horse in a class not requiring group work, i.e. in trail class a rider can enter more than one horse.
- 10. Exhibitors may not practice patterns in the arena or trail area the day of the show.
- 11. No stallions allowed.
- Regardless of the time of year foaled, the age of a horse shall be computed on the basis of a calendar year starting January 1 of the year foaled. For example, a horse foaled anytime in 1988 is considered to be one year old on January 1, 1989.
- 13. The points from the following classes will count toward the Junior, Intermediate and Senior All-Around Western Rider Award: Showmanship, Western Horsemanship, Western Pleasure, Bareback Equitation, Western Reining and Trail Class.
- 14. The points from the following classes will count toward the Junior, Intermediate and Senior Timed Event Award: Barrel race, Pole Bending race, Flag race and Keyhole race.
- 15. The points from the following classes will count toward the All-Around English Rider Award: Showmanship, Hunt Seat Equitation, English Pleasure, Hunter Hack, Bareback Equitation, and Trail Class. Juniors, Intermediates and Seniors will compete together for this award.
- 16. The first and second place horse for each halter class will compete for either Grand Champion Mare or Grand Champion Gelding at the end of the halter classes. Emphasis shall be placed on type, conformation, action, soundness, quality and manners of the horse.
- 17. A youth can show more than one horse, but the points compiled will go with each horse separately for the All-Around Awards or Timed Event Award.
- 18. If a tie occurs for the All-Around or Timed Event Awards, the champion will be the contestant who (1) earned points in the greatest number of events or (2) earned the most points in the riding events; in that order.
- 19. Riders will be faulted for jerking a horse's head, excessive whipping, spurring or any other abusive action to the horse.

- 20. Cowboy hat or approved riding helmet, long-sleeved collared shirt and boots with heels are required for western classes. Chaps and spurs are optional for western classes. Chaps cannot be worn in bareback classes.
- 21. For western classes the horse's bit must be a snaffle or curb. Mechanical hackamores are only allowed in timed events.
- 22. For English classes an English saddle is required. English snaffle, Pelham, Kimberwick, Weymouth and full bridles may be used for the horse's head gear. English clothing is not required but a hunt riding coat, britches and English boots are preferred if available. Riding helmets with harness are required for all English classes. Martingales, tiedowns, draw reins and dropped nosebands are not allowed in English classes.
- 23. A training hackamore, bosal or ring snaffle may be used on a horse if it is 4 years of age or younger. Two hands may be used for these training devices. It will be up to the judge to decide the age of the horse if questions arise.
- 24. Curb straps may be used as long as they are not made of wire, twisted chains or straps less than ½ inch wide.
- 25. No tiedowns or running martingales will be allowed except for timed events.
- 26. Timed event rules: Patterns posted at end of this section.

Barrels: Each barrel knocked over will carry a 5 second penalty. If the pattern is not run properly the contestant will be disqualified.

Pole Bending: Each pole knocked down will be a 5 second penalty. If the pattern is not run properly the contestant will be disqualified.

Keyhole: Each pole knocked down will be a 5 second penalty. Contestant may turn to the right or left once past the poles.

Flag: Contestant to remove flag from 1st barrel and place in 2nd barrel. Flag must stay in 2nd barrel or contestant receives "no time".

Egg: Contestant must keep hand at least 2 inches away from the egg during event.

Show Expectations:

- 1. Reins can be carried in either hand, but are not to be changed during the class.
- 2. The free hand should rest on the thigh or where convenient, but must not touch the horse or saddle.
- 3. Riders should sit the walk and trot, not posting, except in the English riding classes. They should also stay close to the saddle in the lope.
- 4. Horses should be in the right lead when circling to the right, and left lead when circling to the left at all times.
- 5. Horses should back willingly and straight.
- 6. Contestants will be required to perform patterns for certain classes. Patterns will be posted prior to the class.
- 7. Accommodations for showmen with disabilities will be made as needed.

Definitions:

- Leadline class is for exhibitors 7 years old and younger. The rider must ride in a saddle and the horse must be led on a leadline by a handler that is 13 years of age or older. Contestants may be asked to jog their horses but will not lope. English or Western attire is appropriate.
- 2. Showmanship is a class judged strictly on the contestant's ability to fit and show in a halter class. The horse is a prop to show the ability of the exhibitor. Appearance, condition, grooming, cleanliness of hair and hooves of horse will attribute to 40% of the score. Tack and clothing of the exhibitor attribute to 10%. Manners of the horse and alertness and poise of exhibitor will attribute to 50% of the score.
- 3. In English Hunt Seat Equitation riders will be judged on seat, hands, ability to control and show the horse. The judge may ask each rider to work individually. The rider may be asked to perform a pattern. This pattern will be posted by the judge or s/he will explain to the contestants what is wanted of them.
- 4. In English Pleasure classes the horses are judged at a walk, trot, and canter. Horses are judged on ease of going and manners. Horses will be penalized for being in the wrong lead at the canter.
- 5. In English Hunter Hack the rider will be asked to complete a pattern that may include a small jump.
- 6. Bareback is a class where the contestant will ride without a saddle or pad. They may be asked to walk and trot both ways in the ring. If the judge determines it to be safe, riders may be asked to lope. Chaps are not allowed in bareback classes. Western or English attire is acceptable.
- 7. In western pleasure classes the horses are to be judged at a walk, jog, and lope on a reasonably loose rein without undue restraint. Entries will be penalized for excessive speed or being in the wrong lead.
- 8. In western horsemanship classes riders will be judged on seat, hands, ability to control and show the horse. The rider may be asked to perform a pattern. This pattern will be posted by the judge or s/he will explain to the contestants what is wanted of them.
- 9. In western reining the rider will be asked to complete a pattern (see end of this section for pattern).

- 10. In riding trail classes, riders will be required to ride through an obstacle course such as opening a gate, walking over a bridge, carrying an object, backing the horse between objects, etc. Western or English attire is acceptable. This is a judged event not a timed event.
- 11. In in-hand trail classes, handlers will go through the same course as the riding trail class; however this class is limited to horses that are not broke to ride and 2 years old and younger. Handler must be able to control the horse alone.

Division - HALTER

<u>Class</u>

Weanling, either sex Weanling and Yearling Classes may be shown together if numbers warrant Yearling, either sex 2 Year Old, either sex 2 and 3 Year Old Classes may be shown together if numbers warrant 3 Year Old, either sex Ponies, either sex Mares, 4 years and older Geldings, 4 year and older Mini Horses, either sex

Division - OTHER HORSE CLASSES

Leadline Bareback Equitation	Junior <u>Class No.</u> 01 02	Intermediate <u>Class No.</u> 03	Senior <u>Class No.</u> 04			
Trail-Riding	05	06	07			
Trail-In Hand	08	09	10			
Division - ENGLISH						
Walk Trot	01	02				
Hunt Seat Equitation	03	04	05			
English Pleasure	06	07	08			
Hunter Hack		09	10			
Division - WESTERN						
Walk-Jog	01	02				
Western Horsemanship	03	04	05			
Western Pleasure	06	07	08			
Western Reining (see pattern at end of section	n)	09	10			

Division – TIMED EVENTS

Barrel Race	01	02	03
Egg Race	04	05	06
Flag Race	07	08	09
Keyhole Race	10	11	12
Pole Bending	13	14	15

Department – SHOWMANSHIP – Livestock Horse

- 1. Senior and Intermediate grand champion showmanship winners in beef, dairy, swine, sheep, goat and horse are entered into the Round-Robin Showmanship Contest. The Round-Robin Showmanship Contest is held the afternoon of the livestock show (Saturday). The horse senior and intermediate grand champion showmanship winners must return to the fairgrounds with their horses on Saturday. If they are unable to return on Saturday the reserve champion showmanship winner will be allowed to enter the Round-Robin contest.
- 2. One exhibitor can enter only one animal in the Round-Robin showmanship contest. If the exhibitor has been judged champion showman in more than one livestock and horse class they will choose the class in which they will enter the Round-Robin Showmanship contest. The reserve champion showman in the other class will be allowed to enter the Round-Robin contest. ** Junior exhibitors are excluded from the Livestock Round-Robin Showmanship contest.

Description Horse Showmanship – Junior** Horse Showmanship - Intermediate Horse Showmanship - Senior

Wheatland County Youth Fair

Horse Show Patterns

Patterns are subject to change. Patterns will be posted 2 weeks before the fair.

Western Reining Pattern Instructions:

The arena or plot should be approximately 50 x 50 feet in size. The judge shall indicate with markers on arena fence or wall the length of the pattern. Markers within the area of the pattern will not be used. Ride pattern as follows: Enter arena and wait for judge acknowledgement

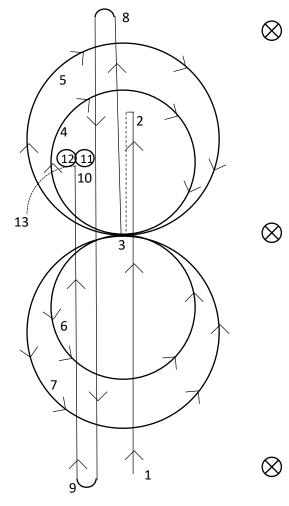
- 1 to 2: Run with speed, past center marker
- 2. Stop and back up to center of pattern.
- 3. Settle horse for approximately 10 seconds. Perform ¼ turn to left. Start lope to right.

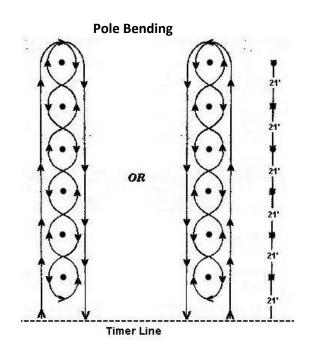
4 and 5. Ride two circles to the right, first circle small and slow, second circle larger and faster. Ideally a flying lead change should be performed at the center when starting 6.

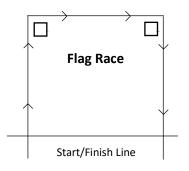
6 and 7. Ride two circles to the left, first circle small and slow, second circle larger and faster. Stop in center. Perform ¼ turn to right. Lope to 8.

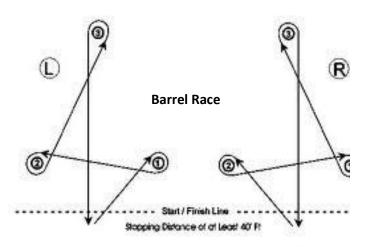
- 8. Left roll back over hocks (should be past far end marker). Lope to 9.
- 9. Right roll back over hocks (should be near end marker). Lope to 10.
- 10. Stop (should be made past center marker). Let horse settle, then in approximate area of stop, do the spins.
- 11. Do one 360° spin either right or left.
- 12. Do one 360° spin in the opposite direction of #11.
- 13. Walk to judge and stop for inspection until dismissed.
- 14. The bridle may be dropped at the judge's discretion.

Western Reigning Pattern

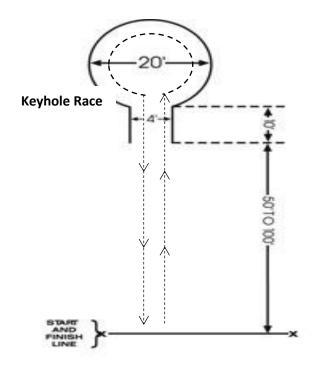








Contestants may choose to run pattern to the Left or Right



Wheatland County Youth Fair Indoor Exhibits

	Blue	Red	White
High Premium Points (HP)	5	3	1
Medium Premium Points (MP)	4	2	.75
Low Premium Points (LP)	3	1	.50

2023 General Indoor Exhibit Rules

- 1. During interview judging, an exhibitor who is coached or assisted by another person will be disqualified for prizes and awards.
- 2. Only the youth being interviewed are allowed in the judging area during interviews.
- 3. Exhibits may be shown without exhibitor with permission from the fair board. These exhibits will not be awarded or compete for a best of show ribbon.
- 4. The fair assumes no responsibility for loss or damage to any exhibit during the fair or while in route to or from the fair. However, due care and caution will be exercised to prevent loss or damage.
- 5. No exhibits can be taken from the fairgrounds until after the livestock sale begins without permission of the fair board.
- 6. Entries are required to be the result of the exhibitor's efforts. Exhibitor must show exhibit and have an interview with the judge at the time exhibit is judged. Premiums will be paid to the exhibitors only.
- Exhibitors may auction off other exhibits at the same time as the livestock auction, i.e. leather products, sewing, woodcrafts. These items will be marked "For Sale at Auction" during the fair. Exhibitors will be allowed to sell any two (2) indoor items. Exhibits not being sold in the auction ring will be marked with "silent auction" sheets.
- 8. Interview attire should be neat, clean, and appropriate. No flip-flops, spaghetti straps, tank tops, sport shorts or excessively short skirts.
- 9. Indoor exhibits will be judged on the Danish or group system of placing. The groups will be designated by colored ribbon. First group: Blue Second group: Red Third group: White.

Division – Ag & Natural Resources - CROPS

- 1. Crop variety must be identified and labeled accurately.
- 2. Each sheaf shall be between 3-4 inches in diameter at the first tie below the head. There must be at least 3 ties.
- 3. Examples of entries for CROPS division would be winter wheat, spring wheat, barley, rye, flax, oats, etc.
- 4. A fair participant may enter up to 5 exhibits in the CROPS division. Low Premium Value
 - Exhibit Single Variety
 - Educational Display

Division – Ag & Natural Resources - ENTEMOLOGY

- 1. Specimens will be judged on the following basis:
 - a) Correctness and uniformity of pinning and labeling
 - b) Condition of specimens
 - c) Neatness and arrangement in display box
 - d) Variety of insects in collection

Low Premium Value

- Collection of at least 25 different kinds of insects mounted, labeled and identified according to order.
- Educational display

Division – Ag & Natural Resources - FORAGES AND GRASSES

- 1. Forage variety must be identified and labeled accurately.
- 2. All forage sheaves shall be between 1-1 ½ inches in diameter at the base and snugly tied in place.
- 3. Examples of entries for FORAGES AND GRASSES would be alfalfa, timothy, sweet clover, crested wheat grass, brome, alsike clover, sainfoin, etc.
- 4. A fair participant may enter up to 5 exhibits in the FORAGES AND GRASSES division. Low Premium value
 - Exhibit Single Variety
 - Educational Display

Division – Ag & Natural Resources - FORESTRY

- 1. Plant specimens should be mounted on standard mounting cards-11" x 16".
- 2. Plant specimens should be properly labeled with the following information: Type of plant (common name and scientific name), date found, location found, soil type where found and finder's name.
- 3. Exhibit may be made up of drawings, charts, photographs, models or other methods.
- 4. Examples of entries are orienteering plans, compass course on a map, display on "how a tree grows", display of main division of a tree (crown, trunk, roots), display of a cross-section of a tree, etc.
- 5. A fair participant may enter up to 3 exhibits in the FORESTRY division.
 - Low Premium Value
 - Exhibit Forestry Specimen (tree and/or leaf)
 - Educational display

Division – Ag and Natural Resources - RANGE MANAGEMENT

- 1. Plant specimens should be pressed, mounted, labeled properly and arranged in booklet form.
- 2. Examples of entries are an exhibit panel of native range plants, display of 12 grass and legumes representing species used to reseed a pasture, display explaining adaption of species and individual importance of species, display on how to press plants, etc.

Medium Premium Value

- Exhibit of 12 or more specimens
- Education display

Division – Ag and Natural Resources – SOILS SCIENCE

- 1. Examples of entries are exhibit showing a soil profile, showing the relationship between sand, silt and clay, etc. Low Premium Value
 - Exhibit Soil Profile
 - Educational display

Division – Ag and Natural Resources - WEEDS

- 1. Plant specimens should be mounted on standard mounting cards-11" x 16".
- 2. Exhibits should be properly labeled with the following information: Type of plant (common name and scientific name), date found, location found, soil type, finder's name, kind of plant (annual, perennial or biennial).
- 3. All weed plant specimens should include the roots, stems, leaves and the flowers where possible. All plants must be pressed.
- Displays can be either on a display board or in booklet form. Medium Premium Value

- Exhibit listing 12 herbicides used in your area. Also include the type of plant species they are most effective on, their chemical make-up, their special precautions for safety, and their effect on the plants. List any other important data you feel is necessary
- Exhibit of 12 specimens
- Exhibit of 8 specimens known to be dangerous or poisonous to livestock with information suggesting method of control or protection against
- Educational display

Division – Ag and Natural Resources – WILDLIFE

- 1. Examples of entries are exhibit of native wildlife to specific regions, poster showing an activity pertaining to wildlife, wildlife safety, etc.
- 2. A fair participant may enter up to 3 exhibits in the WILDLIFE division. Low Premium Value
 - Educational Display

Division – Creative Arts – HOBBIES

- 1. A fair participant may enter up to 10 exhibits in the HOBBIES division.
- 2. An entry can only be entered into one class.
 - Candles- MP- Oil, Gel, Wax, Kits, etc.
 - Ceramics-MP- Stained, Glazed, Air Brushed, Antiqued, Wet Brushed, etc.
 - Drawing-MP-Charcoal, Pencil, Pen, Ink, Oil Pastel, Chalk, Color Pencil, Crayon, Markers, etc.
 - Glass Work-HP-Stained Glass, Etched Glass, Sun Catcher, Lamp Shades, 3-Dimensional, etc.
 - Handwriting-MP-Calligraphy, Hand-Lettering, Penmanship, etc.
 - Jewelry-MP-Necklace, Earrings, Bracelet, Ring, etc.
 - Leathercraft-MP-Purse, Billfold, Belt, Key Holder, Bracelet, Coat, Scabbard, etc.
 - Literature-MP-Creative Writing, Poems, Short Stories, etc.
 - Mixed Media-MP-Artwork in which more than one medium has been used (paint on photo, ink and pastel, collage of different mediums)
 - Models-LP-Model Cars, Rockets, Planes, Lego Blocks, Lincoln Logs, Erector Set, etc.
 - Painting-MP-Acrylic, Oil, Watercolor, Finger Painting, Tole, etc.
 - Pottery-MP-Hand Thrown, Hand Built
 - Soap-MP-Carved, Formed, Molded, Kits, etc. Item To Be Displayed In Clear Protective Sleeve/Bag
 - Stamping-MP-Paper Crafts, Fabrics, etc.
 - Taxidermy-HP-Mammals, Fish, Reptiles, Fowl, etc.
 - Theatrical Exhibit-LP-Recital, Speech, Dramatic Portrayal, etc. Item to be exhibited must be written down then performed for the adjudicator during interview process.
 - Wall Hangings-MP-Decorated Wreaths, Dream Catchers, Batik, etc.
 - Other Crafts-MP-Decorated Stepping Stones, Fly Tying, Stenciled Fabrics, Wearable Fabrics, Christmas Ornaments, Decorations, Handcrafted Toys, Decoupage, Macramé, Papier-Mâché Object, Tie-Dyed Item, Tatting, Cut Work, Sculptures (Wire, Metal, Wood, Paper), Baskets, Handmade Puppets, Marionettes, Dolls, etc.

Division – Creative Arts – PHOTOGRAPHY

- 1. A fair participant may enter up to 10 exhibits in the PHOTOGRAPHY division.
- 2. Pictures must be taken within the past 12 months by the fair participant.
- 3. Entries should be mounted or matted. Captions can be added.

- 4. Entries should be labeled on the back with exhibitor name, fair class, title of photo and age of participant.
- 5. A photo can only be entered into one class.
- 6. Collages must be no larger than 12" x 24".
- 7. Albums and scrapbooks must be a minimum of 10 pages. Albums and scrapbooks are judged on completion, neatness and originality.
- 8. Digital Media must have a minimum of 7 items and maximum of 12 items. Digital presentations must be saved on a flash drive or CD and exhibitor must make prior arrangements for equipment to view during interview process.
- 9. Definitions:
 - a. Raw no changes have been made to the photo with the exception of only changing from a color photo to black and white
 - b. Edited cropping, color enhancing (deepening or lightening of color), light enhancing
 - c. Manipulated color effects (sepia, pastel, etc.), airbrush effects, exposure effects, manipulation through photography programs (PhotoShop, cell phone settings, etc.)

Medium Premium value

- Edited Black and White
- Edited Color
- Manipulated Black and White
- Manipulated Color
- Raw Black and White
- Raw Color
- Other collage, scrapbook, albums, digital media

Division – Family Consumer Science – CHILD DEVELOPMENT

1. Exhibit should explain the relationship of health, safety, care, play or growth to babysitting or child development. This would accompany the kit or be the subject of the poster or scrapbook.

Medium Premium Value

- Kit or Play Material for School Age Children
- Kit or Play Material for Pre-School Age Children
- Scrapbook or Poster Related to Child Development

Division – Family Consumer Science – FIBER ARTS

- 1. A fair participant may enter up to 10 exhibits in the FIBER ARTS division.
- 2. Exhibits may be previously used but must be pressed and clean.
- 3. Exhibits must be made within the previous 12 months by the fair participant.

<u>CROCHET</u> – Medium Premium

- Afghan or Throw
- Wearable Item
 - Other
- <u>CROSS STITCH</u> High Premium
 - Afghan or Throw
 - Wearable Item
 - Other

DESIGN YOUR OWN – High Premium

- Judged on the pattern, originality, and usability
 - Afghan or Throw
 - Wearable Item
 - Other

- EMBROIDERY High Premium
 - Afghan or ThrowWearable Item
 - Wearable it
- Other
- KNITTING High Premium
 - Afghan or Throw
 - Wearable Item
 - Other
 - <u>LATCHHOOK</u> High Premium
 - Afghan or Throw
 - Other
 - <u>NEEDLEPOINT</u> High Premium
 - Accessories
 - Other

<u>QUILTING</u> – High Premium Can include patchwork, applique, machine

- quilting, hand quilting
 - Afghan, Throw, Blanket
 - Wearable Item
 - Other

<u>RECYCLING/UPCYCLE</u> – Medium Premium Exhibits consists of photos of before recycle/upcycle project, and actual finished product

- Accessories
- Wearable Item
- Other

SEWING - Medium Premium

- Accessories
- Wearable Item
- Other

- WEAVING-High Premium
 - Afghan or Throw

Other

- Wearable Item
- FIBER- Medium Premium
 - Wool Fleece
 - Other
- EDUCATIONAL DISPLAY Low Premium

Division – Family Consumer Science - FLOWERS

- 1. All exhibits must have green foliage attached.
- 2. No stimulating or preserving chemicals permitted.
- 3. A fair participant may enter up to 6 exhibits in the FLOWERS division.
- 4. Exhibits must be labeled accurately, *i.e.* Perennial one type of 3 stems Shasta Daisy Low Premium Value

ANNUALS (i.e. asters, marigolds, pansies, petunias, snapdragons, zinnias, etc.)

- Five types 1 stem each
- One type 5 stems

PERENNIALS (i.e. daisies, roses, gladiolus, dahlias, etc.)

- Three types 1 stem each
 - One type 3 stems

HOUSE PLANTS (i.e. African violets, Orchids, Boston Fern, Christmas Cactus, etc.)

- Single Plant
- Collection of Plants

OTHER - Other Flowering plant not defined

- Three types 1 stem each
- One type 3 stems

Division – Family Consumer Science – FOOD PRESERVATION

- 1. All exhibits are to be the work of the exhibitor.
- 2. All canned products are to be in standard containers. A standard container is one made for canning or for jelly. It must be marked Mason, Kerr or Ball.
- 3. Jars are to be clean on the outside.
- 4. Each jar is to be labeled with canning date, method used and type of item canned. *i.e.* 8/1/2016, water bath, vegetable-dill pickles. Exhibits should be preserved within the last 12 months.
- 5. All canned items are to be sealed. Containers may be opened by the judge.
- 6. Items entered must be preserved using a USDA approved recipe.
- 7. A fair participant may enter up to 6 exhibits in the FOOD PRESERVATION division. High Premium

Canned-

- Fruit
- Meat
- Vegetable
- Other

Dried-

- Fruit
- Meat
- Vegetable
- Other

<u>Other Food Preservation</u> (freezer jam, preserved smoked, etc.) Educational Display

Division – Family Consumer Science – FOODS

- 1. All exhibits must have recipe attached. Recipe must include all ingredients and complete direction (to include mixing methods, baking time and temperature, etc.). Use a 3x5 card for the recipe and attach securely to exhibit.
- 2. Clear plastic bags are to be used for exhibit if possible and use sturdy paper plates for displaying.
- 3. A fair participant may enter up to 10 exhibits in the FOODS division.
- 4. Use small loaf, pie and cobbler pans if you can.
- 5. Bars are to be 2x2 inch squares and displayed as a plate of four.
- 6. Any items baked individually shall be displayed as one plate of four (example, one plate of four cookies, one plate of four yeast rolls, one plate of four cupcakes).

BREADS – no mixes allowed

- Quick Biscuits /Muffins LP
- Quick Loaf LP
- Yeast Biscuits/Rolls HP
- Yeast Loaf HP
- Yeast Sweet Bread HP

<u>CAKES</u> – HP

- Cupcakes: judged on decoration and taste- must be from scratch
- Decorated: judged on decoration so cake may be a mix/boxed
- Fancy: must be from scratch i.e. layered cake
- Simple: *must be from scratch i.e. sheet cake*

<u>CANDY</u> – from scratch HP

<u>CHOPPED COOKING COMPETITION –</u> LP – This is a team cooking event that will be held prior to fair days. Please contact Wheatland County Extension for details and dates.

COOKIES - no mixes allowed LP

- Baked
- Decorated
- Not Baked
- <u>DESSERTS</u> from scratch, including crusts HP
 - Cheesecake
 - Pie
 - Other (jelly rolls, fruitcakes, gingerbread, tarts, bars, etc.)

<u>RELISH PLATE</u> – *i.e. vegetable plate, fruit plate, cheese tray, etc.* MP

<u>COOKING</u> – disclose ingredients used, i.e. premade crust, all from scratch, premade sauces, etc.

- Casserole
- Pizza
- Other

<u>OTHER DISPLAY</u> – *i.e.* centerpiece, poster, nutrition, recipe files (15 or more), menu planning, place setting, meal presentation (photos), etc. MP

Division – Family Consumer Science – GARDEN

- 1. Exhibits must contain the specified number of items to be considered for awards.
- 2. Items will be judged for uniformity, maturity, variety, characteristics, freedom from disease and injury.
- 3. A fair participant may enter up to 6 exhibits in the GARDEN division.
- 4. All items in this division must be field grown and not house grown.
- 5. Items will be classified together i.e. all tomatoes entered in the fair will be considered vegetables even if scientifically they are fruit.

Low Premium Value

• Fruit – Display of 1 (large items i.e. watermelon, cantaloupe, etc.)

- Fruit Display of 3 (medium items i.e. apples)
- Fruit Display of 6 (small items i.e. strawberries, raspberries, blueberries, etc.)

- Vegetable Display of 1 (large items i.e. cabbage, cauliflower, squash, etc.)
- Vegetable Display of 3 (medium items i.e. carrots, beets, corn on the cob, cucumbers, onions, large tomatoes, potatoes, kohlrabi, rutabagas, peppers, turnips, etc.)

- Vegetable Display of 6 (small items i.e. beans, peas, radishes, small tomatoes, spinach, etc.)
- Educational display
- Herbs
- Other

Division – Family Consumer Science – HOME ENVIRONMENT

Medium Premium Value

- Exhibit of experiments relative to Home Environment (redecorating, home planning, etc.)
- Item of refinished furniture
- Project notebook including plan for improvement, floor plan drawn to scale, color schemes used in room, story of project. Include before and after pictures of the project if available.
- Three or more articles for the room you selected for improvement

Division - Industrial Arts – ELECTRONICS

- 1. A fair participant may enter up to 3 exhibits in the ELECTRONICS division. Medium Premium Value
 - Large Item
 - Small Item

Division - Industrial Arts - ENGINES/MOTORS

- 1. A fair participant may enter up to 3 exhibits in the ENGINES/MOTORS division. Medium Premium Value
 - Large Item (i.e. vehicle motor rebuild, etc.)
 - Small Item (i.e. winch motor, etc.)

Division - Industrial Arts – METAL WORK

- 1. A fair participant may enter up to 3 exhibits in the METAL WORK division. Medium Premium Value
 - Fine (i.e. fancy metal work, decorative gate, decorative sign, etc.)
 - Industrial (fire ring, cattle guard, trailer, etc.)

Division - Industrial Arts - WOODWORKING

- 1. A fair participant may enter up to 3 exhibits in the WOODWORKING division. Medium Premium Value
 - Fine (i.e. jewelry box, cedar chest, dresser, lathe work, hand carving, etc.)
 - Industrial (creep feeder, ladder, saw horses, flower box, etc.)

Division - Industrial Arts – OTHER

- 1. A fair participant may enter up to 3 exhibits in the OTHER INDUSTRIAL ARTS division. Medium Premium Value
 - Any other industrial art not defined (including educational displays of other divisions, i.e. educational display of a large motor rebuild project)

Division -SCHOOL EXHIBITS

- 1. Ten exhibits per child allowed per each class.
- 2. The exhibitor's grade and name must be placed on the back of the exhibit.
- 3. All work exhibited must have been made during the preceding school year as part of the school curriculum.
- 4. All entries will be awarded ribbons on the basis of the pupil involvement, originality, education value, and grade level appropriateness. No premiums will be awarded to school exhibits.
 - Preschool, Kindergarten
 - Grades 1, 2
 - Grades 3, 4

- Grades 5, 6
- Grades 7, 8
- Grades 9-12