
## A Tutorial on Acoustical Transducers: Microphones and Loudspeakers



Robert C. Maher

Montana State University



EELE 217 Science of Sound
Spring 2016



#### **Outline**

- Introduction: What is sound?
- Microphones
  - Principles
  - General types
  - Sensitivity versus Frequency and Direction
- Loudspeakers
  - Principles
  - Enclosures
- Conclusion



#### **Transduction**

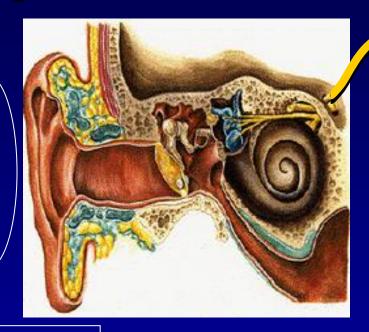
- Transduction means converting energy from one form to another
- Acoustic transduction generally means converting sound energy into an electrical signal, or an electrical signal into sound
- Microphones and loudspeakers are acoustic transducers



# Acoustics and Psychoacoustics



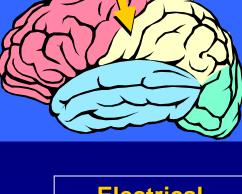
Mechanical to Acoustical



Acoustical propagation (reflection, diffraction, absorption, etc.)

Acoustical to Mechanical

Mechanical to Electrical (nerve signals)



Electrical to Psychological



....

#### What is Sound?

- Vibration of air particles
- A rapid fluctuation in air pressure above and below the normal atmospheric pressure
- A wave phenomenon: we can observe the fluctuation as a function of time and as a function of spatial position



#### Sound (cont.)

- Sound waves propagate through the air at approximately 343 meters per second
  - Or 1125 feet per second
  - Or 4.7 seconds per mile ≈ 5 seconds per mile
  - Or 13.5 inches per millisecond ≈ 1 foot per ms
- The speed of sound (c) varies as the square root of absolute temperature
  - Slower when cold, faster when hot
  - Ex: 331 m/s at 32°F, 353 m/s at 100°F



#### Sound (cont.)

- Sound waves have alternating high and low pressure phases
- Pure tones (sine waves) go from maximum pressure to minimum pressure and back to maximum pressure. This is one cycle or one waveform period (T).



#### Wavelength and Frequency

- If we know the waveform period and the speed of sound, we can compute how far the sound wave travels during one cycle. This is the wavelength (λ).
- Another way to describe a pure tone is its frequency (f): how many cycles occur in one second.



#### Wave Relationships

- $c = f \cdot \lambda$  [m/s = /s · m]
- T = 1/f
- $\lambda = T \cdot c$ 
  - -c = speed of sound [m/s]
  - f = frequency [ /s]
  - $-\lambda = wavelength [m]$
  - -T = period[s]
  - Note: high frequency implies short wavelength, low frequency implies long wavelength



#### Sound Amplitude and Intensity

- The amount of pressure change due to the sound wave is the sound amplitude
- The motion of the air particles due to the sound wave can transfer energy
- The rate at which energy is delivered by the wave is the sound power [ W (watts)]
- The power delivered per unit area is the sound intensity [ W/m² ]

#### Microphone Principles

#### Concepts:

- Since sound is a pressure disturbance, we need a pressure gauge of some sort
- Since sound exerts a pressure, we can use it to drive an electrical generator
- Since sound is a wave, we can measure simultaneously at two (or more) different positions to figure out the direction the wave is going



## Microphone: Diaphragm and Generating Element

- Diaphragm: a membrane that can be set into motion by sound waves
  - Sensitivity: how much motion from a given sound intensity
- Generating Element: an electromechanical device that converts motion of the diaphragm into an electrical current and voltage
  - Sensitivity: how much electrical signal power is obtained from a given sound intensity



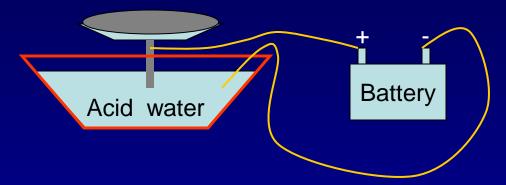
#### **Electrical Generators**

- Variable Resistor
- Variable Inductor
- Electromagnetic
- Variable Capacitor
- Piezoelectric
- Other exotic methods...




#### The First Microphones...

Alexander Graham Bell (variable resistor)



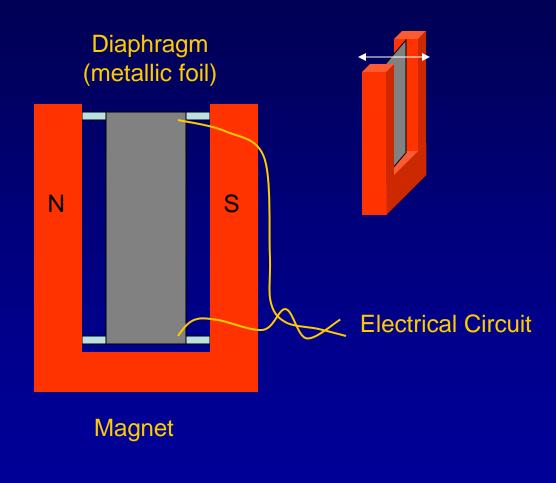
Carbon granules (variable resistor)





#### Ribbon Microphone

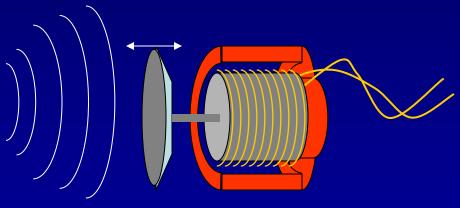







## **Dynamic Microphone**

 Diaphragm moves a coil of wire through a fixed magnetic field: Faraday's Law indicates that a voltage is produced







#### Piezoelectric Microphone

- Piezoelectric generating element: certain crystals produce a voltage when distorted (piezo means "squeeze" in Greek)
- Diaphragm attached to piezo element
- Rugged, reasonably sensitive, not particularly linear



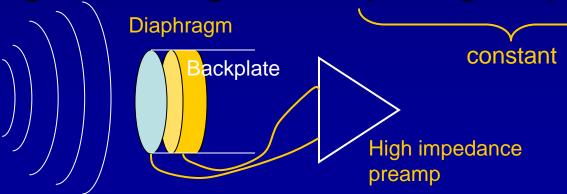
#### Capacitor (Condenser) Mic

- Variable electrical capacitance
  - British use the word "condenser"
- Currently the best for ultra sensitivity, low noise, and low distortion (precision sound level meters use condenser mics
- Difficult to manufacture, delicate, and can be too sensitive for some applications



#### Condenser Mic (cont.)

- Capacitance = charge / voltage
- Capacitance ≈ ε A / d
   A = area, d=distance between plates
   ε = permittivity
- signal voltage ≈ d · (charge / (ε · A))







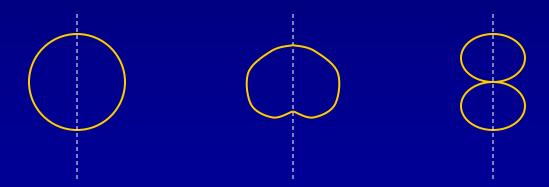
#### Microphone Patterns

- A single diaphragm acts like a pressure detector
- Two diaphragms can give a directional preference
- Placing the diaphragm in a tube or cavity can also give a directional preference



## Microphone Patterns (cont.)

- Omnidirectional: all directions
- Unidirectional or Cardioid: one direction
- Bi-directional or 'figure 8': front and back pickup, side rejection





#### Microphone Coloration

- Most microphones are not equally sensitive at all frequencies
  - The human ear is not equally sensitive at all frequencies either!
- The frequency (and directional) irregularity of a microphone is called coloration
- Example:



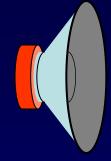
## Loudspeakers

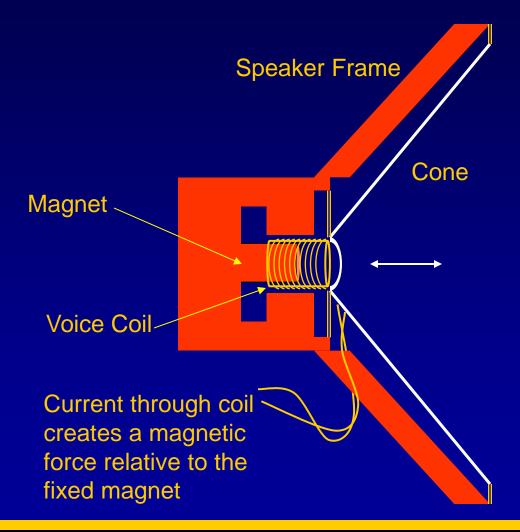
#### Loudspeakers

- Diaphragm attached to a motor element
- Diaphragm motion is proportional to the electrical signal (audio signal)
- Efficiency: how much acoustical power is produced from a given amount of input electrical power



## **Moving Coil Driver**








#### Mechanical Challenges

- Large diameter diaphragm can produce more acoustic power, but has large mass and directional effects
- Diaphragm displacement (in and out) controls sound intensity, but large displacement causes distortion
- Result: low frequencies require large diameter and large displacement




#### **Unbaffled Driver**





## **Baffled Driver (flush mount)**



Baffle prevents front-back interaction: improved low frequency performance



#### Loudspeaker Enclosure

- Enclosure is a key part of the acoustical system design
- Sealed box or acoustic suspension
  - enclosed air acts like a spring
- Vented box or bass-reflex
  - enclosed air acts like a resonator
- Horns and baffles

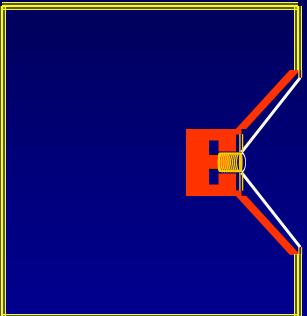


#### **Acoustic Suspension**

Sealed box acts as a

stiff "air spring"

Enclosed volume chosen for optimum restoring force



Relatively weak (compliant) cone suspension

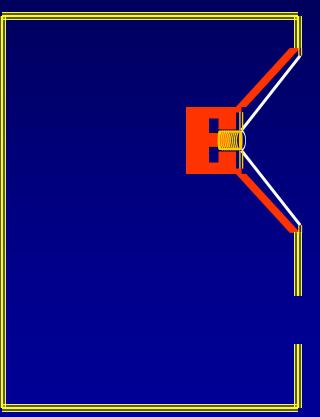
Greatly reduced nonlinear distortion!



#### Ported (Resonant) Enclosure

Ported box is a Helmholtz resonator.

Enclosed volume and port size chosen to boost acoustic efficiency at low frequencies: reduces required cone motion for a given output, allowing lower distortion.



Driver acts as a direct radiator at frequencies above box resonance.

Port (hole): radiates only at frequencies near box resonant frequency, but reduces cone motion.



#### Other Loudspeaker Issues

- Multi-way loudspeakers: separate driver elements optimized for low, mid, and high frequencies (woofer, squawker, tweeter)
- Horns: improve acoustical coupling between driver and the air
- Transmission line enclosures
- Electrostatic driver elements
- 'Powered' speakers



#### Conclusions

- Microphone: a means to sense the motion of air particles and create a proportional electrical signal
- Loudspeaker: a means to convert an electrical signal into proportional motion of air particles
- Engineering tradeoffs exist: there is not a single best solution for all situations

