EELE 250: Circuits, Devices, and Motors

Op Amps

Assignment Reminder

- Read 11.1 AND 14.1-14.3
- Practice problems:
 - -P11.4, P11.8
 - -P14.9, P14.10, P14.11
- No quiz this week!
- No lab this week!

Amplifiers

- An *amplifier* creates a replica signal with a greater amplitude:
 - Higher voltage

or

Higher current

and/or

– Higher power

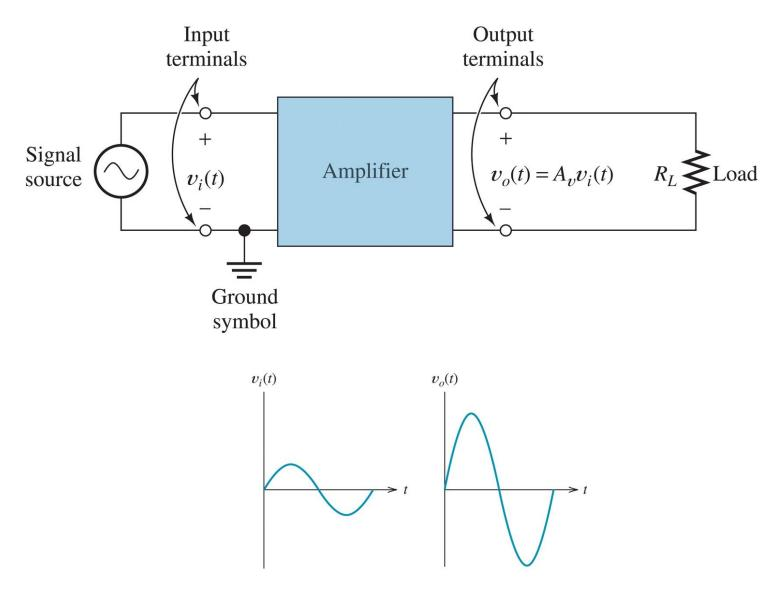
Amplifiers (cont.)

• Voltage amplifier:

 $v_o(t) = A_v v_i(t)$

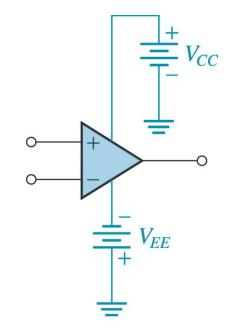
- The voltage gain is A_v .
- The voltage gain can be a positive number or a negative number.
 - Inverting amp has a negative gain
 - *Non-Inverting* amp as a positive gain

Voltage Amplifier



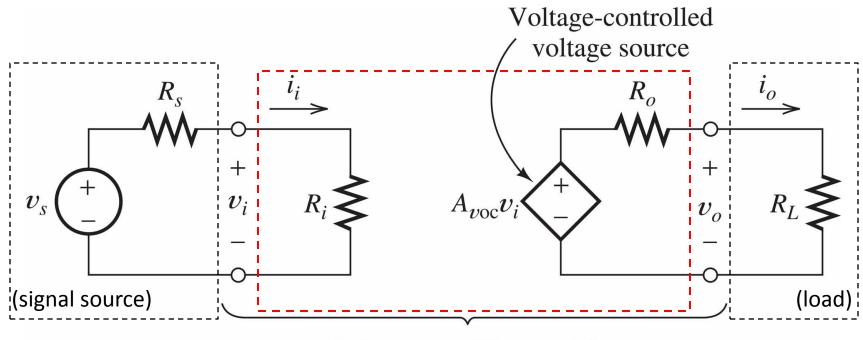
Amplifiers (cont.)

 An amplifier requires a DC power source: the amp needs energy, because the power delivered to the load is greater than the power from the signal source itself.



Amplifiers (cont.)

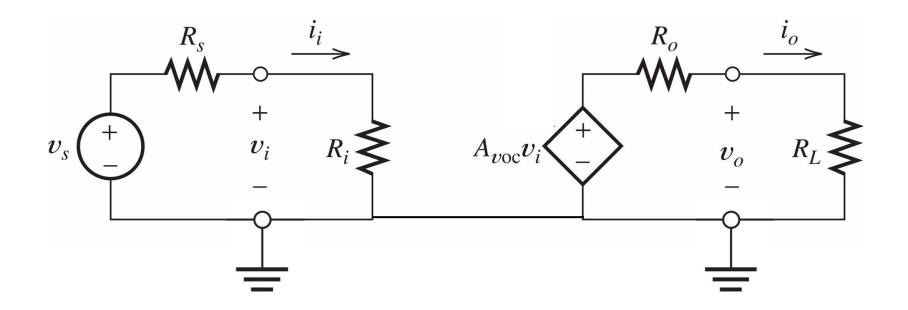
A realistic voltage amplifier model includes a big input resistance R_i (ideally infinite) and a small output resistance R_o (ideally zero).



Voltage-amplifier model

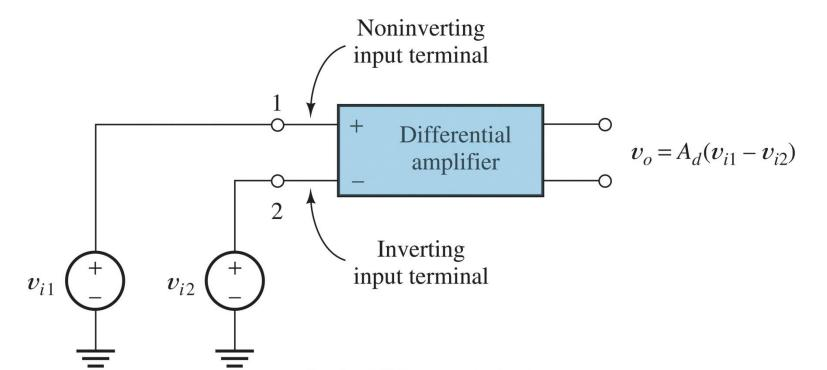
Single-ended vs. differential

 Some amplifiers have a common ground between the input and the output. We call these "single-ended"



Single-ended vs. differential (cont.)

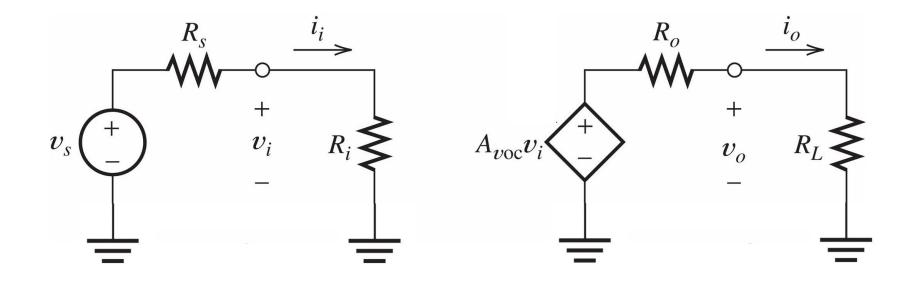
 Some amplifiers amplify the *difference* between the voltages presented to its input pins, neither of which is grounded. These are called *differential* amplifiers.



Node and ground notation

- So far in this course we have been writing circuit diagrams with explicit loops.
- For voltage amplifiers, a convenient shorthand notation is to depict a circuit in terms of its nodes and ground, rather than showing all the circuit loops.
- All of the circuit ground points are implicitly connected.

Node and ground (cont.)

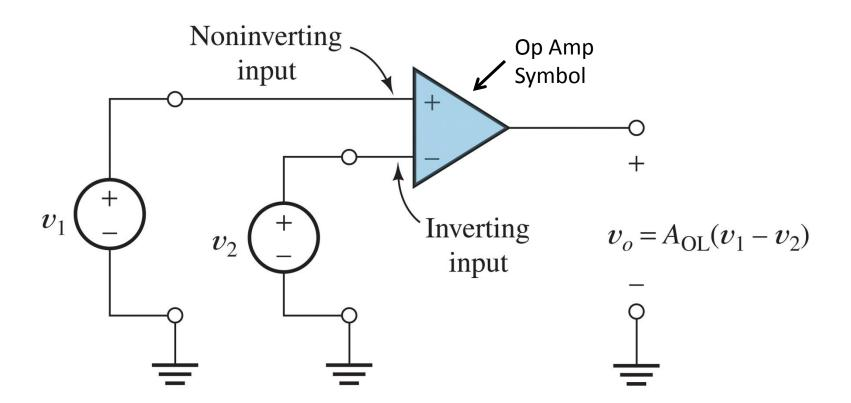


The "Operational" Amplifier

- The "op amp" is a differential input, singleended output voltage amplifier.
- The op amp has: very high input resistance very low output resistance very high voltage gain

The Ideal Op Amp

 A "perfect" op amp would have infinite input resistance, zero output resistance, and voltage gain A_{OL} (open loop) approaching infinity.



Negative Feedback

 NOTE that if the op amp's output voltage is a finite value, the differential input voltage will be tiny. In other words, since:

$$A_v = V_o/V_{in}$$

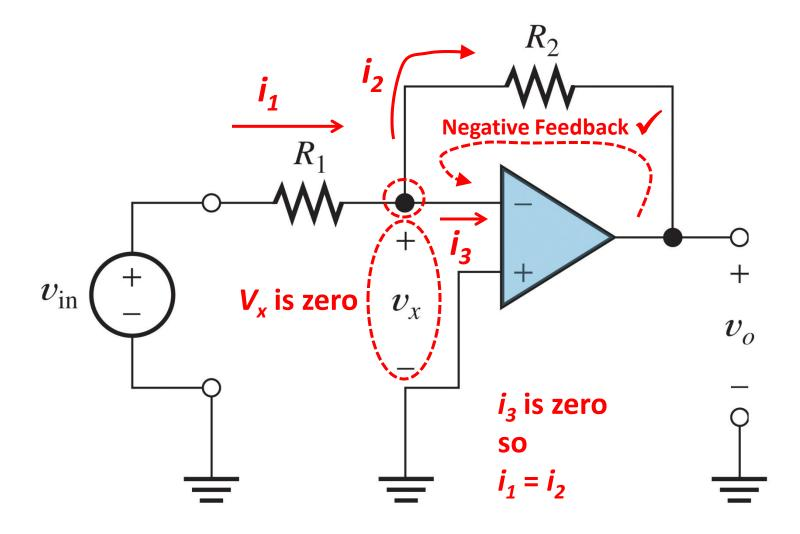
If $A_v \rightarrow$ infinity and V_o is finite,
 V_{in} must be REALLY small ($V_{in} \rightarrow 0$)

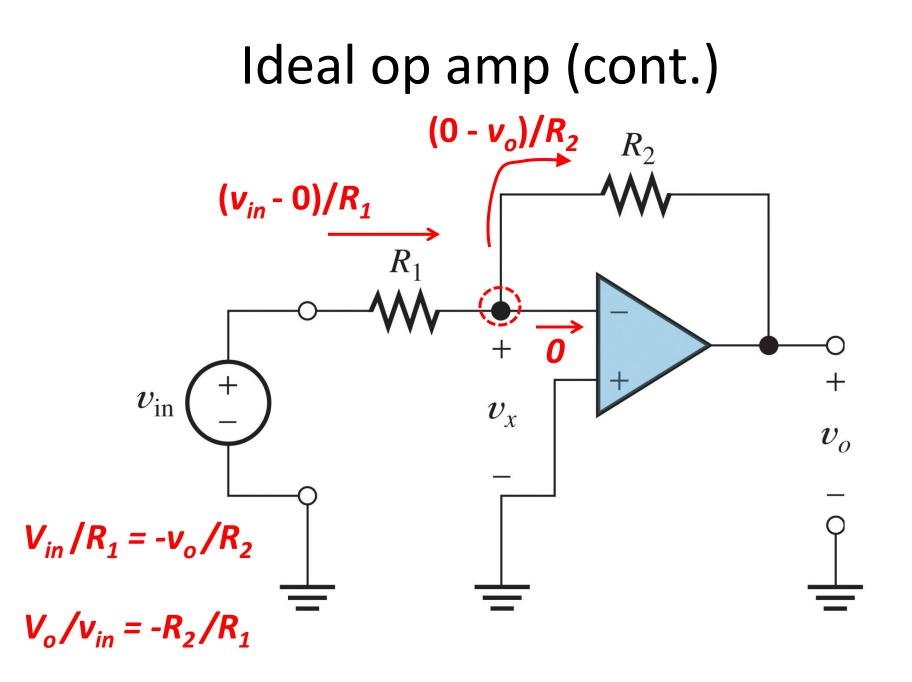
 Most op amp circuits have deliberate feedback from the output back to the *inverting* input. This is called *negative feedback*.

Negative Feedback (cont.)

- "Ideal" op amp assumptions if negative feedback is present:
 - Differential input voltage is zero, so
 + input and input are the same voltage
 - 2. Input current is zero
 - 3. Then analyze circuit using regular techniques to find voltage gain v_o / v_i

Ideal Op Amp Example





Ideal Op Amp Summary

- High open-loop gain and negative feedback forces differential input voltage to be zero
- High input resistance forces input current to be zero
- Use these assumptions to analyze the closedloop gain

